

CA. Anand Jain, Partner FCA, LL.B.(Hons), B.Com

GDK & ASSOCIATES

CHARTERED ACCOUNTANTS

Offices: Bhopal, Indore, Pune, Sagar

612, Fortune Ambiance, South Tukoganj, Near Surya Hotel, Indore (M.P)

Cell: 8818800095 Mail: anandjain812@gmail.com

INDEPENDENT AUDITOR'S REPORT

To, The Municipal Commissioner, Indore Municipal Corporation, Indore

REPORT ON THE FINANCIAL STATEMENTS Opinion

We have audited the accompanying consolidated financial statements of INDORE MUNICIPAL CORPORATION, INDORE, which comprise the balance sheet as at March 31, 2021, and the Statement of Income & Expenditure and statement of cash flows for the year then ended, and notes to the financial statements, including a summary of significant accounting policies and other explanatory information.

In our opinion and to the best of our information and according to the explanations given to us, the books of accounts, Income & Expenditure and Balance Sheet of the Corporation for the audited year, give the information required by the MPMAM in the manner so required and give a true and fair view in conformity with the accounting principles generally accepted in India, of the state of affairs of the Corporation as at March 31, 2021, its Income & Expenditure and cash flows for the year ended on that date.

Basis for opinion

We conducted our audit in accordance with the standards on auditing specified under double entry system of accounting under MPMAM. Our responsibilities under those Standards are further described in the auditor's responsibilities for the audit of the financial statements section of our report. We are independent of the Corporation in accordance with the code of ethics issued by the Institute of Chartered Accountants of India together with the ethical requirements that are relevant to our audit of the financial statements under the provisions of the Act and the rules there under, and we have fulfilled our other ethical responsibilities in accordance with these requirements and the code of ethics.

We believe that the audit evidence we have obtained is sufficient and appropriate to provide a basis for our opinion.

Information other than the financial statements and auditors' report thereon

The authorities of the corporation are responsible for the preparation of the other information. The other information comprises the information does not include the financial statements and our auditor's report thereon.

Our opinion on the financial statements does not cover the other information and we do not express any form of assurance conclusion thereon.

In connection with our audit of the financial statements, our responsibility is to read the other information and, in doing so, consider whether the other information is materially inconsistent with the standalone financial statements or our knowledge obtained during the course of our audit or otherwise appears to be materially misstated.

If, based on the work we have performed, we conclude that there is a material misstatement of this other information, we are required to report that fact. We have nothing to report in this regard.

Management's responsibility for the financial statements

The authorities of the corporation are responsible for the preparation of these financial statements that give a true and fair view of the financial position, financial performance and cash flows of the Corporation in accordance with the accounting principles generally accepted by the Corporation. This responsibility also includes maintenance of adequate accounting records in accordance with the provisions of the Act for safeguarding of the assets of the Corporation and for preventing and detecting frauds and other irregularities; selection and application of appropriate accounting policies; making judgments and estimates that are reasonable and prudent; and design, implementation and maintenance of adequate internal financial controls, that were operating effectively for ensuring the accuracy and completeness of the accounting records, relevant to the preparation and presentation of the financial statement that give a true and fair view and are free from material misstatement, whether due to fraud or error.

In preparing the financial statements, management is responsible for assessing the Corporation's ability to continue as a going concern, disclosing, as applicable, matters related to going concern and using the going concern basis of accounting.



Auditor's responsibilities for the audit of the financial statements

Our objectives are to obtain reasonable assurance about whether the financial statements as a whole are free from material misstatement, whether due to fraud or error, and to issue an auditor's report that includes our opinion. Reasonable assurance is a high level of assurance, but is not a guarantee that an audit conducted in accordance with SAs will always detect a material misstatement when it exists. Misstatements can arise from fraud or error and are considered material if, individually or in the aggregate, they could reasonably be expected to influence the economic decisions of users taken on the basis of these financial statements.

As part of an audit in accordance with SAs, we exercise professional judgment and maintain professional scepticism throughout the audit. We also:

- Identify and assess the risks of material misstatement of the financial statements, whether due to fraud or error, design and perform audit procedures responsive to those risks, and obtain audit evidence that is sufficient and appropriate to provide a basis for our opinion. The risk of not detecting a material misstatement resulting from fraud is higher than for one resulting from error, as fraud may involve collusion, forgery, intentional omissions, misrepresentations, or the override of internal control.
- Obtain an understanding of internal control relevant to the audit in order to design audit procedures that are appropriate in the circumstances.
- Evaluate the appropriateness of accounting policies used and the reasonableness of accounting estimates and related disclosures made by management.
- Conclude on the appropriateness of management's use of the going concern basis of accounting and, based on the audit evidence obtained, whether a material uncertainty exists related to events or conditions that may cast significant doubt on the Corporation's ability to continue as a going concern. If we conclude that a material uncertainty exists, we are required to draw attention in our auditor's report to the related disclosures in the financial statements or, if such disclosures are inadequate, to modify our opinion. Our conclusions are based on the audit evidence obtained up to the date of our auditor's report. However, future events or conditions may cause the Corporation to cease to continue as a going concern.
- Evaluate the overall presentation, structure and content of the financial statements, including the disclosures, and whether the financial statements represent the underlying transactions and events in a manner that achieves associated presentation.

We communicate with those charged with governance regarding, among other matters, the planned scope and timing of the audit and significant audit findings, including any significant deficiencies in internal control that we identify during our audit.

We also provide those charged with governance with a statement that we have complied with relevant ethical requirements regarding independence, and to communicate with them all relationships and other matters that may reasonably be thought to bear on our independence, and where applicable, related safeguards. From the matters communicated with those charged with governance, we determine those matters that were of most significance in the audit of the financial statements of the current period and are therefore the key audit matters. We describe these matters in our auditor's report unless law or regulation precludes public disclosure about the matter or when, in extremely rare circumstances, we determine that a matter should not be communicated in our report because the adverse consequences of doing so would reasonably be expected to outweigh the public interest benefits of such communication.

Report on other legal and regulatory requirements

We report the following observations and discrepancies which we are giving in "ANNEXED REPORT" to be read every time with this Statutory Audit Report. Subject to above: we report that:

- a) We have sought and obtained all the information and explanations which to the best of our knowledge and belief were necessary for the purposes of our audit.
- b) In our opinion proper books of account as required by law have been kept and maintained by the Corporation so far as appears from our examination of such books and subject to the observations made below.
- c) The Balance Sheet, the Statement of Income and Expenditure, and Cash Flow Statement dealt with by this Report are in agreement with the books of account
- d) We further report that -

We have obtained all the information and explanations knowledge and belief were necessary for the purposes of our audit.

In our opinion, proper books of account as required by law have been kept by the corporation so far as it appears from our examination;

(a) The Balance Sheet, the Statement of Income & Expenditure dealt with by the Report are in agreement with the books of account

- (b) The audit has been undertaken according to the details provided and explanations given on all the financial and non financial matters and the detailed point during audit has been pointed in annexed report.
- (c) In our opinion and to the best of our information and according to the explanations given to us:
- i. The Corporation has disclosed the impact of pending litigations on its financial position in its financial statements.
- ii. The Corporation has made provision, as required under the applicable law or accounting standards, for material foreseeable losses, if any, on long-term contracts.

For GDK & Associates

Chartered Accountants

CA Anand Jain

(Partner)

M. N. 427705

Date: 23/12/2021 Place: Indore

UDIN: 22427705AAAAAF6149

Report on the Internal Financial Controls

We have audited the internal financial controls over financial reporting of **Indore Municipal Corporation**, **Indore** as on 31 March 2021 in conjunction with our audit of the financial statements of the Corporation for the year ended on that date.

Management's Responsibility for Internal Financial Controls

The Corporation's management is responsible for establishing and maintaining internal financial controls based on the internal control over financial reporting criteria established by the Corporation considering the essential components of internal control stated in the Guidance Note on Audit of Internal Financial Controls over Financial Reporting issued by the Institute of Chartered Accountants of India ('ICAI'). These responsibilities include the design, implementation and maintenance of adequate internal financial controls that were operating effectively for ensuring the orderly and efficient conduct of its business, including adherence to Corporation's policies, the safeguarding of its assets, the prevention and detection of frauds and errors, the accuracy and completeness of the accounting records, and the timely preparation of reliable financial information, as required. Though reliance has been placed on the M/s A.K. Surana & Co., Chartered Accountants who has drawn books of accounts, Income & Expenditure and Balance Sheet of the Corporation for the audited year.

Auditors' Responsibility

Our responsibility is to express an opinion on the Corporation's internal financial controls over financial reporting based on our audit. We conducted our audit in accordance with the Guidance Note on Audit of Internal Financial Controls over Financial Reporting (the "Guidance Note") and the Standards on Auditing, issued by ICAI and deemed to be prescribed under section 143(10) of the Companies Act, 2013, to the extent applicable to an audit of internal financial controls, both applicable to an audit of Internal Financial Controls and, both issued by the Institute of Chartered Accountants of India. Those Standards and the Guidance Note require that we comply with ethical requirements and plan and perform the audit to obtain reasonable assurance about whether adequate internal financial controls over financial reporting was established and maintained and if such controls operated effectively in all material respects.

Our audit involves performing procedures to obtain audit evidence about the adequacy of the internal financial controls system over financial reporting and their association operating effectiveness. Our audit of internal financial controls over financial

reporting included obtaining an understanding of internal financial controls over financial reporting, assessing the risk that a material weakness exists, and testing and evaluating the design and operating effectiveness of internal control based on the assessed risk. The procedures selected depend on the auditor's judgment, including the assessment of the risks of material misstatement of the financial statements, whether due to fraud or error.

We believe that the audit evidence we have obtained is sufficient and appropriate to provide a basis for our audit opinion on the Corporation's internal financial controls system over financial reporting.

Meaning of Internal Financial Controls over Financial Reporting

A Corporation's internal financial control over financial reporting is a process designed to provide reasonable assurance regarding the reliability of financial reporting and the preparation of financial statements for external purposes in accordance with generally accepted accounting principles. A Corporation's internal financial control over financial reporting includes those policies and procedures that (1) pertain to the maintenance of records that, in reasonable detail, accurately and fairly reflect the transactions and dispositions of the assets of the Corporation; (2) provide reasonable assurance that transactions are recorded as necessary to permit preparation of financial statements in accordance with generally accepted accounting principles, and that receipts and expenditures of the Corporation are being made only in accordance with authorizations of management and directors of the Corporation; and (3) provide reasonable assurance regarding prevention or timely detection of un-authorized acquisition, use, or disposition of the Corporation's assets that could have a material effect on the financial statements.

Inherent Limitations of Internal Financial Controls over Financial Reporting

Because of the inherent limitations of internal financial controls over financial reporting, including the possibility of collusion or improper management override of controls, material misstatements due to error or fraud may occur and not be detected. Also, projections of any evaluation of the internal financial controls over financial reporting to future periods are subject to the risk that the internal financial control over financial reporting may become inadequate because of changes in conditions, or that the degree of compliance with the policies or procedures may deteriorate.



Opinion

In our opinion and to the best of our information and according to the explanations given to us, the books of accounts, Income & Expenditure and Balance Sheet of the Corporation for the audited year, the Corporation has, in all material respects, an adequate internal financial controls system over financial reporting and such internal financial controls over financial reporting were operating effectively as at 31 March 2021, based on the internal control over financial reporting criteria established by the Corporation considering the essential components of internal control stated in the Guidance Note on Audit of Internal Financial Controls Over Financial Reporting issued by the Institute of Chartered Accountants of India.

For GDK & Associates

Chartered Accountants

FRN 002159C

CA ANAND JAIN

(Partner)

M. N. 427705 Date: 23-12-2021

Place: Indore

UDIN: 22427705AAAAAF6149



ANNUAL FINANCIAL STATEMENTS FINANCIAL YEAR 2020-21



BALANCE SHEET

AS AT 31ST MARCH, 2021

BALANCE SHEET

(AS AT 31 MARCH 2021)



A3 Loans Secured Loans B-5 6.47,46.39,044 Secured Loans Total Loans B-6 98.27.276 Secured Loans Secured		T-1		<u> </u>	·	(Amount in Rupees)
A Reserves and Surplus B-1 21.76.25.43.489 19.23.53.2.462 46.16.16.61.239 47.64.76.286 23.94.83.31.462 46.16.16.61.239 41.52.11.57.981 46.16.16.61.239 41.52.11.57.981 46.16.16.61.239 41.52.11.57.981 46.16.16.61.239 41.52.11.57.981 46.16.16.61.239 41.52.11.57.981 46.16.16.61.239 41.52.11.57.981 46.16.16.61.239 41.52.11.57.981 46.16.16.61.239 41.52.11.57.981 46.16.16.61.239 41.52.11.57.981 46.16.16.61.239 41.52.11.57.981 46.16.16.61.239 41.52.11.57.981 46.16.16.61.239 41.52.11.57.981 46.16.16.61.239 41.52.11.57.981 46.16.16.61.239 46.16.16.61.239 46.16.16.61.239 41.52.11.57.981 46.16.16.61.239 41.52.11.57.981 46.16.16.61.239 41.52.11.57.981 46.16.16.61.239 46.16.16.61.239 46.16.16.61.239 41.52.11.57.981 46.16.16.61.239 46.16.16.16.239 46.16.16.16.239 46.16.16.16.239 46.16.16.16.239		Particulars	1		Current Year	Previous Year
Municipal (Seneral) Fund B-1 21,76.25.43,489 Formative defunds B-2 45,07.88.289 23,94.83,31.462 23,94.83,31.462 24,811,149.231 24,67.78,62.89 23,94.83,31.462 24,811,149.231 24,67.78,783 24,817,78,783 24,817,82,783 24,817,82,77,833 24,817,82,77,82,77,833 24,817,82,77,833 24,817,82,77,833 24,817,82,77,833 24,817,82,77,833 24,817,82,77,833 24,817,82,77,833 24,817,82,77,833 24,817,82,77,833 24,817,82,77,833 24,817,82,77,833 24,817,82,77,833 24,817,8			1,,,,,			
Earmonked Funds Reserves Roserves Ro	AI	· · · · · · · · · · · · · · · · · · ·	1			
Reserves Reserves and Surplus B-3 23,94,83,31,462 46,16,16,63,239 41,52,11,57,983			i i			1 ' ' ' '
Total Reserves and Surplus B-4 A4,14,16,63,239 A1,52,11,57,835			1			
A2 Grants, Contributions for Specific Purpose B-4 7,27,26,77,463 6,13,50,54,791		1	B-3	23,74,83,31,462	AA 1A 1A A1 239	
A3 Loans Secured Loans B-5 6,47,46,39,044 98,27,276 6,48,44,64,320 3,53,19,50,505 82,72,726 6,48,44,64,320 3,53,19,50,505 82,72,726 6,48,44,64,320 3,53,19,50,505 82,72,726 6,48,44,64,320 3,53,19,50,505 82,72,726 6,48,44,64,320 3,53,19,50,505 82,72,726 6,48,44,64,320 3,53,19,70,555 8 PPLICATION OF FUNDS Fixed Assets Including Statues and Heritage Assets) Gross Block Gross Bloc		lotal Reserves and sorpios			40,10,10,00,207	41,52,11,57,765
Secured Loan B-5 6.47,46.39,044 98.27.276 6.48,44,64.320 3.53,19.50,505 58.27.276 6.48,44,64.320 3.53,19.50,505 58.27.276 6.48,44,64.320 3.54,17,77,781 70TAL OF SOURCES OF FUNDS [A1-A3] 59,91,88.00 022 51,19,79,90,555 6.48,44,64.320 3.54,17,77,781 70TAL OF SOURCES OF FUNDS [A1-A3] 59,91,88.00 022 51,19,79,90,555 71,19,79,90,555 71,19,45,04,97,733 71,19,45,04,97,733 71,19,45,04,97,733 71,19,25,	A2	Grants, Contributions for Specific Purpose	B-4		7,27,26,7(,463	6,13,50,54,791
Unsecured Loons	АЗ	Loans				
Total Loans		1	1			3,53,19,50,505
TOTAL OF SOURCES OF FUNDS [A1-A3] 59,91,88,00 022 51,19,79,90,555			B-6	98,27,276		
B PPLICATION OF FUNDS Fixed Assets		Total Loans			6,48,44,66,320	3,54,17,77,781
Bit		TOTAL OF SOURCES OF FUNDS [A1-A3]			59,91,88,00,022	51,19,79,90,555
Bit	В	APPLICATION OF FUNDS				
B-11 42,05,78,06,904 39,82,71,29,591 20,10,61,04,565 20,061,04,565 19,72,10,25,026 17,10,33,08 595 15,15,85,81,799 36,55,38,08 328 34,87,80,60,824 39,82,71,29,591 19,45,04,99 733 19,72,10,25,026 17,10,33,08 595 15,15,15,85,81,799 36,55,38,08 328 34,87,96,06,824 39,82,71,29,591 36,55,38,08 328 34,87,96,06,824 36,55,38,08 328 34,87,96,06,824 36,55,38,08 328 34,87,96,06,824 36,55,38,08 328 34,87,96,06,824 36,55,38,08 328 34,87,96,06,824 36,55,38,08 328 34,87,96,06,824 36,55,38,08 328 34,87,96,06,824 36,55,38,08 328 34,87,96,06,824 36,55,38,08 328 34,87,96,06,824 36,55,38,08 328 34,87,96,06,824 36,55,38,08 328 34,87,96,06 32,565,38,0						
Less: Accumulated Depreciation Net Block 19,45,04,99 733 19,72,10,25,026 19,72,10,25,026 19,72,10,25,026 19,72,10,25,026 17,10,33,08 595 15,15,85,81,799 36,55,38,08 328 34,87,96,06,824 17,10,33,08 595 15,15,85,81,799 36,55,38,08 328 34,87,96,06,824 17,10,33,08 595 15,15,85,81,799 36,55,38,08 328 34,87,96,06,824 17,10,33,08 595 15,15,85,81,799 36,55,38,08 328 34,87,96,06,824 17,10,33,08 595 15,15,85,81,799 36,55,38,08 328 34,87,96,06,824 17,22,05,426 17,22,		(including Statues and Heritage Assets)				•
Net Block Capital Work-in-Progress Capital Work-in-Progress Capital Work-in-Progress Deposits Received Deposits Works and Provisions Deposits Received Deposit Works Deposit Received Deposit Received Deposit Works Deposit Received Deposit R		· ·	B-11			39,82,71,29,591
Capital Work-in-Progress 17,10,33,08,595 15,15,85,81,799 36,55,38,08 328 34,67,96,06,824		•	1	22,60,73,07,171		20,10,61,04,565
B2 Investments Investment - General Fund Investment - Other Fund B-13 Total Investment - Other Fund B-13 Total Investments B-14 Total Investments B-15 Total Investments B-14 Total Investments B-15 Total Investments B-16 Total Investments B-16 Total Investments B-17 Total Investments B-18 Total Investments B-19 Total Investment B-19 Total Investments B-10 Total Inv		'	1			
B2 Investment General Fund Investment General Fund Investment Other Fund Total Investments Deposits Received Deposits Received Deposits Received Other Liabilities (Sundry Creditors) B-18 Deposits Received Deposits Received Deposits (Sundry Creditors) B-19 Deposits Received Deposits (Sundry Creditors) B-19 Deposits (Sundry Creditors) B-19 Deposits (B-17, 13, 14, 45, 11) Deposits (B-17, 12, 13, 14, 46, 19) Deposits (B-17, 12, 13, 14, 46, 19) Deposits (B-17, 14, 14, 14, 14, 14, 14, 14, 14, 14, 14		Capital Work-in-Progress	Ì			
Investment - General Fund Investment - Other Fund B-12 B-13 72,66,49 110 69,20,54,265 72,66,49 110,40,40 110,4			ł	ł	36,55,38,08.328	34,87,96,06,824
Investment - General Fund Investment - Other Fund B-12 B-13 72,66,49 110 69,20,54,265 72,66,49 110,40,40 110,4	R2	Investments				
Investment - Other Fund B-13 72,66,49 110 69,20,54,265 2,61,51,74 752 2,32,36,14,866 2,61,51,74 752 2,32,36,14,866 2,61,51,74 752 2,32,36,14,866 2,61,51,74 752 2,32,36,14,866 2,61,51,74 752 2,32,36,14,866 2,61,51,74 752 2,32,36,14,866 3,09,05,184,608 19,11,66,60,109 19,11,66,60,109 19,11,66,60,109 19,11,66,60,109 19,05,49,92,434 11,85,01,92,175	52		B-12		1 88 85 25 842	1 63 15 60 601
Total Investments			1 1			
Stock in Hand (Inventories) B-14 7,43,64,69 827 5,28,66,24,797			- 15	-		
Stock in Hand (Inventories) B-14 7,43,64,69 827 5,28,66,24,797						
Sundry Debtors (Receivables): Gross Amount Outstanding Less: Accumulated Provision against bad and doubtful receivables	ВЗ		1 1			
Gross Amount Outstanding Less: Accumulated Provision against bad and doubtful receivables 9,05,49,92,434 11,85,01,92,175 9,05,49,92,434 Prepaid Expenses B-16 Cash and Bank Balances B-17 4,73,81,34,440 2,34,68,77,809 Loans, Advances and Deposits B-18 28,65,92,23,724 22,26,52,24,169 B4 Current Liabilities and Provisions B-8 20,05,74,352 15,37,94,349 20,05,74,352 15,37,94,349 20,05,74,352 15,37,94,349 20,05,74,352 15,37,94,349 20,05,74,352 15,37,94,349 20,05,74,352 15,37,94,349 20,05,74,352 15,37,94,349 20,05,74,352 15,37,94,349 20,05,74,352		Stock in Hand (Inventories)	B-14		7,43,64,69,827	5,28,66,24,797
Gross Amount Outstanding Less: Accumulated Provision against bad and doubtful receivables 9,05,49,92,434 11,85,01,92,175 9,05,49,92,434 Prepaid Expenses B-16 Cash and Bank Balances B-17 4,73,81,34,440 2,34,68,77,809 Loans, Advances and Deposits B-18 28,65,92,23,724 22,26,52,24,169 B4 Current Liabilities and Provisions B-8 20,05,74,352 15,37,94,349 20,05,74,352 15,37,94,349 20,05,74,352 15,37,94,349 20,05,74,352 15,37,94,349 20,05,74,352 15,37,94,349 20,05,74,352 15,37,94,349 20,05,74,352 15,37,94,349 20,05,74,352 15,37,94,349 20,05,74,352	l	Sundry Debtors (Receivables):	B-15			
Prepaid Expenses	ĺ]	20,90,51,84,608		19,11,66,60,109
Prepaid Expenses]	0.05.40.00.434	11 95 01 92 175	0.05.40.02.434
Cash and Bank Balances B-17 4,73,81,34,440 2,34,68,77,809 4,62,90,18,806 4,56,03,35,380 28,65,92,23,724 22,26,52,24,169 28,65,92,23,724 22,26,52,24,169 28,65,92,23,724 22,26,52,24,169 28,65,92,23,724 22,26,52,24,169 28,65,92,23,724 22,26,52,24,169 28,65,92,23,724 22,26,52,24,169 22,26,52,24,169 28,65,92,23,724 22,26,52,24,169		and doubtful receivables	-	7,03,47,72,434	11,00,01,72,173	7,03,47,72,434
Loans, Advances and Deposits B-18 4,62,90,18,806 4,56,03,35,380 28,65,92,23,724 22,26,52,24,169 28,65,92,23,724 22,26,52,24,169 28,65,92,23,724 22,26,52,24,169 28,65,92,23,724 22,26,52,24,169 28,65,92,23,724 22,26,52,24,169 22,15,33,36,309 1,72,21,37,295 1,72,21,37,295 20,05,74,352 15,37,94,349 20,05,74,352 15,37,94,349 20,05,74,352 15,37,94,349 20,05,74,352 15,37,94,349 20,43,40,593 20,43,40,593 20,43,40,593 20,73,58,72,151 20,73,58,		Prepaid Expenses	B-16		54,08,476	97,18,507
Total Current Assets 28,65,92,23,724 22,26,52,24,169		Cash and Bank Balances	B-1 <i>7</i>		4,73,81,34,440	2,34,68,77,809
B4 Current Liabilities and Provisions Deposits Received B-7 2,15,33,36,309 1,72,21,37,295 Deposit Works B-8 20,05,74,352 15,37,94,349 Other Liabilities (Sundry Creditors) B-9 5,49,05,62,608 6,34,21,26,672 Provisions 7,88,77,303 7,37,19,659 Total Current Liabilities 7,92,33,51,572 8,29,17,77,976 Net Current Assets (B3-B4) 20,73,58,72,151 13,97,34,46,193 C Other Assets B-19 1,39,44,591 2,13,22,671 D Wiscellaneous Expenditure (to the extent not written off) B-20 - - TOTAL OF APPLICATION OF FUNDS 59,91,88,00,322 51,19,79,90,555		Loans, Advances and Deposits	B-18	<u> </u>		
Deposits Received Deposit Works Deposit Works Other Liabilities (Sundry Creditors) Provisions B-9 B-10 Collection Assets Deposit Works Other Liabilities (Sundry Creditors) Provisions B-9 B-9 B-10 Collection Assets Discreption Assets Discre	ľ	Total Current Assets		1	28,65,92,23,724	22,26,52,24,169
Deposit Works B-8 20,05,74,352 15,37,94,349 Other Liabilities (Sundry Creditors) B-9 5,49,05,62,608 6,34,21,26,672 Provisions Total Current Liabilities Provisions Provision	В4	Current Liabilities and Provisions				
Deposit Works B-8 20,05,74,352 15,37,94,349 Other Liabilities (Sundry Creditors) B-9 5,49,05,62,608 6,34,21,26,672 Provisions Total Current Liabilities Provisions Provision	-	Donorite Bosoivad	D 7		2 15 33 34 300	1722137205
Other Liabilities (Sundry Creditors) B-9 Provisions 5,49,05,62,608 7,303 7,37,19,659 6,34,21,26,672 7,38,77,303 7,37,19,659 B5 Total Current Liabilities 7,92,33,51,572 8,29,17,77,976 Net Current Assets (B3-B4) 20,73,58,72,151 13,97,34,46,193 C Other Assets Miscellaneous Expenditure (to the extent not written off) B-19 B-20 TOTAL OF APPLICATION OF FUNDS 59,91,88,00,322 51,19,79,90,555	İ					
Provisions B-10 7,88,77,303 7,37,19,659 7,92,33,51,572 8,29,17,77,976	- 1					
B5 Total Current Liabilities 7,92,33,51,572 8,29,17,77,976 Net Current Assets (B3-B4) 20,73,58,72,151 13,97,34,46,193 C Other Assets B-19 1,39,44,591 2,13,22,671 D Miscellaneous Expenditure (to the extent not written off) B-20 - - TOTAL OF APPLICATION OF FUNDS 59,91,88,00,322 51,19,79,90,555	l		i			
C Other Assets Miscellaneous Expenditure (to the extent not written off) TOTAL OF APPLICATION OF FUNDS B-19 B-20 1,39,44,591 2,13,22,671 B-20 59,91,88,00,022 51,19,79,90,555	B5 1			<u> </u>		
C Other Assets D Miscellaneous Expenditure (to the extent not written off) TOTAL OF APPLICATION OF FUNDS B-19 B-20 B-20 B-20 59,91.88.00.322 51,19,79,90.555		Net Current Assets (B3-B4)			20,73,58,72,151	13,97,34,46,193
Miscellaneous Expenditure (to the extent not written off) TOTAL OF APPLICATION OF FUNDS 59.91.88.00.322 51.19.79.90.555	- 1		B 10			
Written off)	- 1,	· · · · · · · · · · · · · · · · · · ·		·	1,37,44,571	2,13,22,6/1
TOTAL OF APPLICATION OF FUNDS 59.91.88.00.322 51.19.79.90.555	1) [· · · · · · · · · · · · · · · · · · ·	B-20		•	-
1 1 57.71.00.00.322 51.17.77.70.333					50 01 00 00 300	51 10 70 00 FEF
	1	B1+B2+B5+C+D1			37,71,00,00,322	J1,17,77,70,555

Notes to the Balance Sheet and Significant **Accounting Policies**

B-21

Note: The Schedules referred to above are an integral part of the Balance Sheet.

FRN 002159C

Commissioner Indore Municipal Corporation

Additional Commissioner - Finance Indore Municipal Corporation

Partner M. No. 427705

For GI)K & Associates

As per Our Report Attached of Even Date

CA Anand Jair

Place: Indore

Course !

INDORE MUNICIPAL CORPORATION SCHEDULE FORMING PART OF BALANCE SHEET





			Amount in Rupees)
Account Code	Particulars	As on 31st March 2021	As on 31st March 2020
3101000	Municipal (General) Fund Account		
	Balance as per last Balance Sheet	19,23,35,32,465	17,75,14,93,513
	Additions during the year		
	- Surplus for the year	2,65,53,66,487	2,58,79,76,218
	- Transfers	-	-
	(As per Annexure 1)		
	TOTAL	21,88,88,98,952	20,33,94,69,731
	Deductions during the year - Deficit for the year	_	_
	- Transfers IMC Share to Grant Fund	12,63,55,464	1.08,40,72,857
	- Transfers		2,18,64,409
	(As per Annexure 1)		2,10,04,407
	TOTAL	12,63,55,464	1 10,59,37,266
	Balance at the end of the year	21,76,25,43,489	19,23,35,32,465







SCHEDULE FORMING PART OF BALANCE SHEET

Schedule B-2: Earmarked Fund (Special Funds / Sinking Fund / Trust or Agency Fund

(Amount in Rupees)

				(Am	ount in Rupees)
	Particulars	General Provident Fund (G.P.F.)	Pension Fund	Family Benefit Fund (F.B.F)	TOTAL
(a)	Opening Balance	40,90,02,333	6,86,82,760	-12,08,807	47,64,76,286
(b)	Additions to Fund	,			
۰	Contribution from Employees during the year	7,80,83,971	1,78,66,316	64,44,572	10,23,94,859
۰	Contribution from Employer during the year				
•	Interests on GPF Contribution	2,51,33,163		ĺ	2,51,33,163
	Total (b)	10,32,17,134	1,78,66,316	64,44,572	12,75,28,022
(c)	Payment out of funds Payment made to Employees during the year Revenue Expenditure:	10,58,68,259	4,02,48,875	70,98,835	15,32,16,019
	- Bank Charges & Interest - Administrative Charges	- -	<u>-</u> -	-	-
	Total (c)	10,58,68,259	4,02,48,875	70,98,835	15,32,16,019
	Salance of Special Funds (a	40,63,51,208	4,63,00,201	-18,63,1:20	10,017








Schedule B-3: Reserves

					2	(Amount in Rubees)
Account Code	Particulars	Opening Balance Additions during (Rs.) the year (Rs.)	Additions during the year (Rs.)	Total (Rs.)	Deductions during the year	As on 31st March
_	9	·			(Rs.)	4021
3121000	3121000 Capital Contribution	2	4	5 (3+4)	•	7 (5-6)
)) !		6,17,83,81,762	15,80,01,933	6,33,63,83,695	56,83,81,655	5,76,80,02,040
3121100	3121100 Capital Reserve			,		
	Capital Work in Progress:	-				
	CWIP against Grant Funds	7,51,36,43,545	1,80,16,70,636	9.31.53.14.181		1011101100
	CWIP of Project UDAY	2,27,32,96,535		2.27.32.96.535		7,31,33,14,161
-	Iotal Capital Reserve	9,78,69,40,080	1.80.16.70.636	11 58 84 10 714		71 50 67 70 71 1
			200/2 //2 //20/	01 //01/00/00/11	-	91/'01'98'86'11
3122000	3122000 Borrowing Redemption Reserve					
3123000	3123000 Special Fund (Utilised)					3
3124000	3124000 Statutory Reserve	5 84 59 07 200				
3125000	3125000 General Reserve	0,0,12,00,40,0	/15,17,30,4/	90/'81',11',65'9	•	6,59,17,18,706
3126000	3126000 Revaluation Reserve					
3120000	Total Beaters F					
	TOTAL RESERVE FUNDS	21,81,11,49,231	2,70,55,63,885	24.51.67.13.117	54 R3 R1 455	72 04 02 21 4/0
					777.17.77.77	705.100.01.07





(E)

DE S

SCHEDULE FORMING PART OF BALANCE SHEET

Schedule B-4: Grants & Contribution for Specific Purposes



		or opecine roips		(A	mount in Rupees)
	Particulars	Grants from Central Government	Grants from State Government	Grants frc m Others	Total (As On 31.03.2021)
Acc	ount Code	Government 3201000	3202000	3206003	
(a)	Opening Balance	2,92,49,60,499	3,15,28,24,028	5,72,70,264	6,13,50,54,791
(b)	Additions to the Grants				
0	Grant received during the year	2,21,50,00,000	1,1 5,95,88,797	2,22,10,935	3,39,67,99,732
0	Grant Transfer from State during the year	2,86,211	-	-	2,86,211
0	IMC Contribution for Project out of Municipal Fund	5,10,00,000	7,53,55,4 63	-	12,63,55,464
0	Interest / Dividend earned on Grant Investments	3,82,81,127	69,17,377	-	4,51,98,504
0	Other Income	31,62,192	-	-	31,62,192
0	Transfer from Capital Reserve	-	-	-	-
0	Transfer from Other Grants	-	-	-	-
	Total (b)	2,30,77,29,530	1,24,18,61,637	2,22,10,935	3,57,18,02,103
	Total (a + b)	5,23,26,90,030	4,39,46,85,665	7,94,81,199	9,70,68,56,894
(c)	Payments Out of funds				
0	Capital expenditure on Fixed Assets	1,73,01,63,733	21,49,88,613	1,45,20,223	1,95,96,72,569
0	Capital expenditure on Other	_	_	_	_
0	Revenue Expenditure	5,190	30,79,24,779	6,963	30,79,36,931
0	Grants Refunded / Adjustement of PY	-	16,47,18,488	-	16,47,18,488
0	Transferred to Central Grant / Other Grant	72,232	2,86,211	15,00,000	18,58,443
0	Other administrative charges	-	-	-	-
	Total (C)	1,73,02,41,154	68,79,18,091	1,60,27,136	2,43,41,86,431
Net Bo	alance at the year end (a+b) - (c)	3,50,24,48,876	3,70,67,67,574	6,34,54,013	7,27,26,70,463

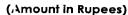


ON



SCHEDULE FORMING PART OF BALANCE SHEET

Schedule B-5: Secured Loans



	T	7,31	noon in kopees)
Account Code	Particulars	As on 31st March 2021	As on 31st March 2020
3301000	Loans From Central Government		
3302000	Loans From State Government		
3303000	Loans From Government Bodies Associations	i i	
3304000	Loans From International Agencies		
	Loan from ADB-Project Uday	1,48,65,37,774	1,70,09,05,646
3305000	Loan From Banks & Others Financial Institutions		
	State Bank of India	3,23,48,62,298	-38,25,513
	NSKFDC	11,79,33,012	12,21,07,000
	HUDCO	23,63,05,960	31,37,63,372
3306000	Other Term Loans		
3307000	Bonds & Debentures	1,39,90,00,000	1,39,90,00,000
3308000	Other Loans		,,,,,,,,,,,,,,,,,,,,,,,,,,,,,,,,,,,,,,,
3300000	Total Secured Loans	6,47,46,39,044	3,53,19,50,505

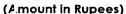


(10)



INDORE MUNICIPAL CORPORATION SCHEDULE FORMING PART OF BALANCE SHEET

Schedule B-6: Unsecured Loans



		7,	iooni in kopeesy
Account Code	Particulars	As on 31st March 2021	As on 31st March 2020
3311000	Loans From Central Government		
	Loan from Ministry of Defence	98,27,276	98,27,276
3312000	Loans From State Government		
3313000	Loans From Government Bodies Associations	i	
3314000	Loans From International Agencies		
3315000	Loan From Banks & Others Financial Institutions	-	-
3316000	Other Term Loan		
3317000	Bonds and Debentures		
3318000	Other Loans		
3310000	Total Unsecured Loans	98,27,276	98,27,276



(4)





INDORE MUNICIPAL CORPORATION SCHEDULE FORMING PART OF BALANCE SHEET



Schedule B-7: Deposits Received

(Amount in Rupees)

		···	inob ii iii kopees)
Account Code	Particulars	As on 31st March 2021	As 01 31st March 2020
3401000	From Contractor:		
	Security Deposit, EMD & Other	2,15,33,36,809	1,72,21,37,295
3402000	From Revenues		1,,,,,,,,,,,,,,,,,,,,,,,,,,,,,,,,,,,,,,
3403000	From Staff		
3408000	From Others		
3400000	Total Deposits Received	2,15,33,36,809	1.72,21,37,295



(A)



SCHEDULE FORMING PART OF BALANCE SHEET

Schedule B-8: Deposits Works

(Amount in Rupees)

Account Code	Particulars	Name of the Depositor	Opening Balance as the beginning of the year (Rs.)	Additions (Deduction) during the year (Rs.)	Utilization / Expenditur () (Rs.)	Balance outstanding at the end of the year 2020-21 (Rs.)
3411000	Civil Work		-	-	-	-
3412000	Electrical Work					
3418000	Others - Deposit Works		15,37,94,349	5,29,14,003	61,34,000	20,05,74,352
3410000	Total of deposit Works		15,37,94,349	5,29,14,003	61,34,000	20,05,74,352







SCHEDULE FORMING PART OF BALANCE SHEET



Schedule B-9: Other Liabilities (Sundry Creditors)

(Amount in Rupees)

Account Code	Particulars	As on 31st March 2021	As on 31st March 2020
3501000	Creditors	2,83,91,76,902	3,92,39,65,500
3501100	Employee Liability	28,02,41,214	35,08,83,624
3502000	Government Dues Payable	12,75,94,350	9,08,59,476
3502034	Recoveries Payable	41,78,39,194	67,55,26,564
3504100	Advance collection of Revenues	1,19,21,10,900	83,18,15,778
3501000	Other Liablities - Project Uday	16,01,06,942	10,56,61,358
350100C	Other Liablities - DFID	65,438	65,438
350800C	Miscellaneous Receipts	47,34,27,667	36,33,48,934
3500000	Total Other Liabilities (Sundry Creditors)	5,49,05,62,608	6,34,21,26,672





INDORE MUNICIPAL CORPORATION SCHEDULE FORMING PART OF BALANCE SHEET

Schedule B-10: Provisions



			moon mapacay
Account Code	Particulars	As on 31st March 2021	As on 31st March 2020
3601000	Provision for Expenses:		
	Electricity Bill	3,86,34,093	3,02,86,294
	Fuel Expenses (Diesel)	3,94,11,981	4,21,65,978
	Telephone Exp. Payable	8,31,729	12,67,387
3602000	Provision for Interest	<u> </u>	
3603000	Provision for Other Assets		
3600000	Total	7,88,77,803.00	7,37,19,659.07







NDORE MUNICIPAL CORPORATION CHEDULE FORMING PART OF BALANCE SHEET

E B B D

:hedule B-11-A: Fixed Assets
XED ASSETS AGAINST MUNICIPAL FUNDS

Particulars 2 3 4 Land 2 1,91,017 Parks and Playgrounds Building Statues, Heritage Assets Antiquities Roads Bridges & Culverts	lions during Deductions eperiod during the period during the period 4 5 5 17.12,931 23.69,42,863 53.05,700 50.38,51,025 16.89,21,360 1.72,36,770 3.86,83,264	3 1 1 2 2 2 2 2 2 2 2 2 2 2 2 2 2 2 2 2	Opening Balance 7 7 75,5,30,144 75,90,15,426 13,41,35,685 1,57,01,32,599 34,79,47,657	Additions during Deduction the period a during the period behold behold bend bend bend bend bend bend bend ben	Deductions during the period 9	Total at the end of the year 2020-21 10 10 10 1,04,19,20,726 85,90,01,565 85,90,01,565 16,08,61,181 1,93,21,35,238	Mer Block Amount As on 31 Am March 2021 [Rs.] 11 71,91,017 36,28,99,629 2,14,40,16,022 44,61,075 3,50,37,61,562 66,40,31,362 3,68,21,36,109	Amount As on 31 March 2020 [Rs.] 12 71,91,017 52,74,77,280 2,00,70,59,298 44,61,075 3,53,49,39,374 60,87,51,158 3,54,02,87,744 2,12,40,96,135
Additions he pe in the pe 71,91,017 1,40,31,07,424 17,91,017 1,40,31,07,424 17,91,04,03,43 11,79,95,33,984 96,89 74,28,84,843 50,38 74,28,84,843 50,38 2,47,20,43,792 16,89 1,15,20,74,935 3,86 2,09,59,86,501 85,53,90,065 5,86,36,186 1,49,50,4935 1,49 5,86,36,186				m m mx00	Deductions during the period 9 9	Total cif the end of the year 2000-21 10 10 10 10 10 10 10 10 10 10 10 10 10	2 2 2 2 2 2 2 2 2 2 2 2 2 2 2 2 2 2 2 2	Amount As on 31 March 2020 [Rs.] 12 71,91,017 52,74,77,280 2,00,70,59,298 44,61,075 3,53,49,39,374 60,87,51,158 3,54,02,87,744 2,12,40,96,135
3 4 71,91,017 1,40,31,07,424 17,90,74,724 23,69 44,61,075 44,61,075 44,61,075 74,28,86,843 5,11,04,20,343 5,11,04,20,343 5,11,04,20,343 16,89 1,72 1,94,25,832 1,72 1,15,20,74,935 2,09,59,85,501 85,53,90,065 5,86,36,186		1,40,48,20,355 1,40,48,20,355 3,00,30,17,587 44,61,075 12,76,84,89,325 82,48,92,543 5,61,42,71,368 2,64,09,65,152 3,66,62,602	87,56,30,144 75,90,15,426 75,90,15,426 13,41,35,685 1,57,01,32,599 34,79,47,657	16,62,90,583 9,99,86,138 1,00,01,33,153 2,67,25,496 36,20,02,660 6,51,15,730	Dougd	104,19,20,726 1,04,19,20,726 85,90,01,565 85,90,01,565 16,08,61,181 1,93,21,35,238 41,30,63,387	(Rs.) 11 71,91,017 36,28,99,629 2,14,40,16,022 44,61,075 3,50,37,61,562 66,40,31,362 3,68,21,36,109	(Rs.) 12 71,91,017 52,74,77,280 2,00,70,59,298 44,61,075 3,53,49,39,374 60,87,51,158 3,54,02,87,744 2,12,40,96,135
71,91,017 1,40,31,07,424 2,76,60,74,724 2,76,60,74,724 44,61,075 44,61,075 11,79,95,33,984 74,28,86,843 5,11,04,20,343 5,11,04,20,343 1,94,25,832 1,72 1,94,25,832 1,72 1,94,25,832 1,72 1,15,20,74,935 3,86 2,09,59,58,501 85,53,90,065 2,09,59,58,501 85,53,90,065 1,49 5,86,36,186		71,91,017 1,40,48,20,355 3,00,30,17,587 44,61,075 12,76,84,89,325 82,48,92,543 5,61,42,71,368 2,64,09,65,152 3,66,62,602	87,56,30,144 75,90,15,426 8,26,45,94,610 13,41,35,685 1,57,01,32,599 34,79,47,657	16,62,90,583 9,99,86,138 1,00,01,33,153 2,67,25,496 36,20,02,660 6,51,15,730		104,19,20,726 85,90,01,565 85,90,01,565 16,08,61,181 1,93,21,35,238 41,30,63,387	36,28,99,629 36,28,99,629 2,14,40,16,022 44,61,075 3,50,37,61,562 66,40,31,362 3,68,21,36,109	12 71,91,017 52,74,77,280 2,00,70,59,298 44,61,075 3,53,49,39,374 60,87,51,158 3,54,02,87,744 2,12,40,96,135
1,40,31,07,424 17 2,76,60,74,724 23,69 44,61,075 44,61,075 8,20 11,79,95,33,984 96,89 74,28,68,843 8,20 5,11,04,20,343 50,38 2,47,20,43,792 16,89 1,94,25,832 1,72 1,15,20,74,935 3,83 2,09,59,85,501 85,53,90,065 3,93 fs 21,35,47,629 1,49 5,86,36,186	12,931 42,863 55,341 55,341 51,025 21,360 33,770	71.91.017 1.40.48.20,355 3.00.30,17,587 44.61,075 12.76,84.89,325 82.48,92.543 5.61,42.71,368 2.64,09,65,152 3,66,62.602	87,56,30,144 75,90,15,426 8,26,45,94,610 13,41,35,685 1,57,01,32,599 34,79,47,657	16,62,90,583 9,99,86,138 1,00,01,33,153 2,67,25,496 36,20,26,60 6,51,15,730		1,04,19,20,726 85,90,01,565 8,26,47,27,763 16,08,61,181 1,93,21,35,238	71,91,017 36,28,99,629 2,14,40,16,022 44,61,075 3,50,37,61,562 66,40,31,362 3,68,21,36,109	71,91,017 52,74,77,280 2,00,70,59,298 44,61,075 3,53,49,39,374 60,87,51,158 3,54,02,87,744 2,12,40,96,135
2,76,60,74,724 23,69 44,61,075 11,79,95,33,984 96,89 74,28,86,843 8,20 5,11,04,20,343 50,38 5,11,04,20,343 16,89 1,94,25,832 1,72 1,15,20,74,935 3,86 2,09,59,58,501 85,53,90,065 3,93 15 21,35,47,629 1,49 5,86,36,186	42.863	3,00,30,17,587 44,61,075 12,76,84,89,325 82,48,92,543 5,61,42,71,368 2,64,09,65,152 3,66,62,602	75,90,15,426 8,26,45,94,610 13,41,35,685 1,57,01,32,599 34,79,47,657	9,99,86,138 1,00,01,33,153 2,67,25,496 36,20,02,660 6,51,15,730		85,90,01,565 - 9,26,47,27,763 16,08,61,181 1,93,21,35,238	2,14,40,16,022 44,61,075 3,50,37,61,562 66,40,31,362 3,68,21,36,109	2,00,70,59,298 44,61,075 3,53,49,39,374 60,87,51,158 3,54,02,87,744 2,12,40,96,135
11,79,95,33,984 96,89 74,28,86,843 8,20 5,11,04,20,343 50,38 2,47,20,43,792 16,89 1,94,25,832 1,72 1,15,20,74,935 3,86 2,09,59,501 85,53,90,065 3,93 5,86,36,186	55,341	12,76,84,89,325 82,48,92,543 5,61,42,71,368 2,64,09,65,152 3,66,62,602	8,26,45,94,610 13,41,35,685 1,57,01,32,599 34,79,47,657	1,00,01,33,153 2,67,25,496 36,20,02,660 6,51,15,730		9,26,47,27,763 16,08,61,181 1,93,21,35,258 41.30,63.387	44,61,07,5 3,50,37,61,562 66,40,31,362 3,68,21,36,109	44,61,075 3,53,49,39,374 60,87,51,158 3,54,02,87,744 2,12,40,96,135
11,79,95,33,984 96,89 74,28,6433 60,38 5,11,04,20,343 50,38 5,11,04,20,343 16,89 1,94,25,832 1,72 1,15,20,74,935 3,86 2,09,59,50,61 85,53,90,045 3,93 15 21,35,47,629 1,49 5,86,36,186	55,341 55,700 51,025 21,360 26,770	12,76,84,89,325 82,48,92,543 5,61,42,71,368 2,64,09,65,152 3,66,62,602	8,26,45,94,610 13,41,35,685 1,57,01,32,599 34,79,47,657	1,00,01,33,153 2,67,25,496 36,20,02,660 6,51,15,730		9,26,47,27,763 16,08,61,181 1,93,21,35,258 41 30,63,387	3,50,37,61,562 66,40,31,362 3,68,21,36,109	3,53,49,39,374 60,87,51,158 3,54,02,87,744 2,12,40,96,135
74,28,86,843 8,20 5,11,04,20,343 50,38 2,47,20,43,792 16,89 1,94,25,832 1,72 1,15,20,74,935 3,86 2,09,59,86,501 85,53,90,065 15,135,47,629 1,49 5,86,36,186	25,700 21,360 28,770 33,264	82.48,92,543 5,61,42,71,368 2,64,09,65,152 3,66,62,602	13,41,35,685 1,57,01,32,599 34,79,47,657	2,67,25,496 36,20,02,660 6,51,15,730		16,08,61,181 1,93,21,35,258 41,30,43,387	3,68,21,36,109 3,68,21,36,109	3,54,7,7,7,4 60,87,51,158 3,54,02,87,744 2,12,40,96,135
5,11,04,20,343 50,38 2,47,20,43,792 16,89 1,72 1,72 1,15,20,74,735 3,86 2,09,59,85,501 85,53,90,065 1,49 5,86,36,186	51,025 21,360 36,770	5,61,42,71,368 2,64,09,65,152 3,66,62,602	1,57,01,32,599	36,20,02,660 6,51,15,730	1 1 1	1,93,21,35,258	3,68,21,36,109	3,54,02,87,744
1,94,25,832 1,72 1,0,09 1,15,20,4,935 3,86 2,09,59,85,501 85,53,90,065 3,93 15 21,35,47,629 1,49 5,86,36,186	36,770 33,264	3,66,62,602	34,79,47,657	6,51,15,730		41.30.63.387		2,12,40,96,135
1,94,25,832 1,72 1,15,20,74,935 3,86 2,09,59,501 85,53,90,065 3,93 fs 21,35,47,629 1,49 5,86,36,186	33,264	3,66,62,602	•	,	,		2,22,79,01,765	
1,15,20,74,935 3,86 2,09,59,85,501 85,53,90,065 3,93 1s 21,35,47,629 1,49 5,86,36,186	33,264	100/20/00/0		•				1 1 1
2.07.59.88.501 85,53.90.065 3,93 15 21,35,47,629 1,49 5,86,36,186	1	1,19,07,58,199	62,77,92,441	10,29,16,528	•	73.07.08.970	3,66,62,602	1,94,25,832
ts 21,35,47,629 1,49 5,86,36,186		2,09,59,85,501	2,08,66,30,584	42,18,042	•	209,08,48,626	51.36.875	71675
5,86,36,186	71,134	89,47,81,199	35,04,90,365	7,97,90,847	ı	43,02,81,212	46.44.99.987	50.48.99.700
001,00,00,0	- 19,136	22,84,66,765	10,17,74,213	2,30,27,508	1	12,48,01,720	10,36,65,045	11,17,73,416
	900,00	5,86,92,042	4,02,21,394	26,14,267		177 35 841	1,58,56,380	1,84,14,792
						100/00/0-1		
2,29,033	•	2 29 033	• •	ı	,	•	, 00	, 00
28,70,10,08,383 2,07,26,75,380	75,380	30,77,36,83,763	15,15,83,65,119	1 93 28 20 950	<u> </u>	17 00 11 84 070	2,27,033	2,07,033
							0,00,17,12,00,01	+07'Ct'07'tC'C
CWIP - Project Uday (ADB IMC 5,35,79,52,940 5,87,3 Share	5,87,38,470	5,41,66,91,410	•	,			017 10 77 17 5	070 63 040
1,36,88,779	16,25,985	1,53,14,764	1	•		•	3,41,06,71,410	0,52,740
- 8,26,9	8,26,91,706	8,26,91,706		'	•	. ,	1,33,14,704 8 24 91 704	4//'99'95'1
5.37 16.41 719	14 30 54 141	£ £1 47 07 000						
	101.00	090'/1'00',10'6	-	•	•	•	5,51,46,97,880	5,37,16,41,719
34.07.26.50.102 2.21.57.31.540	11 540	27 70 00 00 72						



NDORE MUNICIPAL CORPORATION CHEDULE FORMING PART OF BALANCE SHEET

IXED ASSETS AGAINST GRANT FUNDS chedule B-11 B: Fixed Assets

(Amount in Rupees)

Code Particulars Opening	Additions Deduct					- Taring	,	TON	Not Block
lars Ages inment is intrures Assets Assets Assets						Accomplated Depreciation			
ades Assets Assets Assets	during the period	Deductions during the period	Cost at the end of the year 2020-21	Opening Balance	Additions during the	Deductions during the	Total at the end of the vear 2020-21	Amount As on 31	Amount As o
dges in the state of the state					period	period	i		Mai Cal 2020 (No.)
ades Assets Assets	1		9	7	8	6	10	11	12
dges in the man of the section of th	•	•	30.03.648						
adges simment sixtures sixtures deserts and sixtures sixtures deserts and sixtures s	1,13,35,549	•	3.44.62.92.695	74 48 70 480		•	ı	30,03,648	30,03,648
ment s ixtures al transcript a	48,90,058	ı	1,69,70,07,386	1.31.84.64.714	5 34 30 414	•	87,96,73,322	2,56,66,19,373	2,67,00,77,666
ment stures saets lin 11,1	1,68,92,221	•	5,33,96,83,418	2 63 97 57 607	35 40 51 072		1,37,20,97,128	32,49,10,258	37,36,52,614
ment stures start 11,1 in 9,7				100,101,110012	67,10,74,00	•	2,99,47,09,580	2,34,49,73,838	2,68,30,33,590
Vehicle Office Equipment & Computers Furniture & Fixtures Other Fixed Assets Sub Total 11,1 Capital Work in Progress	•	•	38,47,37,679	611,77,89,9	96,10,529	ı	10,65,87,648	27.81.50.031	28 77 40 540
Office Equipment & Computers Furniture & Fixtures Other Fixed Assets Sub Total Sub Total Progress		•	5,36,28,553	4,54,11,799	39,58,704	,	4 93 70 503	42 58 050	732 /1 00
& Computers & Computers Furniture & Fixtures Other Fixed Assets SUB Total Capital Work in Progress		•	18,70,76,784	5,90,07,035	1,87,07,678	•	7 77 14 714	10 93 42 070	02,10,734
Furniture & Fixtures Other Fixed Assets Sub Total Capital Work in Progress	12,48,84,105	•	16 67 22 603	070 03 17 [0,70,20,67,07	12,00,07,749
Furniture & Fixtures Other Fixed Assets Sub Total Capital Work in Progress			200777 (010)	1,74,50,3/9	1,26,66,708	•	3,01,17,087	13,66,05,516	2,43,88,119
Other Fixed Assets SuB Total Capital Work in Progress	•	ı	22,20,375	20,41,314	59.806	ı	01 10 10	30.01	
SUB Total 11,12, Capital Work in 9,78							7 (10,12	CC7'41'1	190',4',1
SUB Total Capital Work in Progress		1	37,50,000	37,49,999	•	1	37,49,999	-	_
Capital Work in Progress	15 RO O1 023						•		
Capital Work in Progress	2000	1	11,28,41,23,141	4,94,77,39,446	56,83,81,655	•	5,51,61,21,101	5,76,80,02,040	6,17,83,81,762
_	1,80,16,70,636	ı	11 58 84 10 714						
	15/200			r	1	•	1	11,58,86,10,716	9,78,69,40,080
TOTAL 20,91,30,61,288	1,95,96,72,569		22 87 27 33 857	20 711 00 111					
1			150,55,12,10,22	4,74,77,39,446.09	56,83,81,655	•	5,51,61,21,101.34	17,35,66,12,755	15 96 53 21 842





SCHEDULE FORMING PART OF BALANCE SHEET

Schedule B-12: Investment - General Fund

(Amount in Rupees)

Account Code	Particulars	Face Value (Rs.)	Accrued Interest	Carrying Cost As on 3 st March 2021 (Rs.)	Carrying Cost As on 31st March 2020 (Rs.)
		-	-	-	-
	Central Government Securities	-	-	-	-
4202000	State Government Securities	-	-	- 1	-
4203000	Debentures and Bonds	-	-	- 1	-
	Preference Shares				
4205000	Equity Shares	5,00,000	-	5,00,000	5,00,000
	1. Indore Development Fund Limited (Equity Shares 50000 of Rs. 10/- each) 2. Indore Smart City Development Limited	51,78,00,000	-	51,78,00,000	51,78,00,000
	(Equity, Shares 51780000 of Rs. 10/- each) 3. Atal Indore City Transport Services Limited	12,99,650	-	12,97,650	12,99,650
	(Equity Shares 129965 of Rs. 10/- each) Units of Mutual Funds	-	-	-	-
4206000 4208000	Other Investments	-	-	86,62,57,536	73,75,35,958
	FDRs With Banks FDR - Sinking Fund Resrve for Bond Redemption			37,30,65,656	24,48,24,993
	FDR - Debt Service Resrve Account for Bond			12,96,00,000	12,96,00,000
		51,95,99,650		1,88,85,25,842	1,63,15,60,601
4200000	Total of Investments General Fund				



(T)

(1)



SCHEDULE FORMING PART OF BALANCE SHEET





(Amount in Rupees)

Account Code	Particulars	Face Value (Rs.)	Accrued Interest	Carrying Cost As on 31st March 2021 (Rs.)	Carrying Cost As on 31st March 2020 (Rs.)
4211000	Central Government Securities	-	-	-	-
4212000	State Government Securities	-	-	-	-
4213000	Debentures and Bonds	-	-	-	_
4214000	Preference Shares	-	-	-	-
4215000	Equity Shares	-	-	-	-
4216000	Units of Mutual Funds	_	-	- (-
4218000	FDR with Bank (GPF)			28,16,49,110	18,22,31,382
	FDR with Bank (Grant)		-	44,50,00,000	50,98,22,883
4210000	Total Investment - Other Funds			72,66,49,110	69,20,54,265



FL S



SCHEDULE FORMING PART OF BALANCE SHEET

Schedule B-14: Stock in Hand (Inventories)

(Amount in Rupees)

		7-	
Account Code	Particulars	As on 31st March 2021	As on 31st March 2020
4301000	Stores Loose		
	Consumable Store	10,86,83,802	6,83,55,371
4302000	Loose Tools	-	-
4303000	Others		
	PMAY Unit Inventory (WIP)	6,73,26,42,837	4,68,67,12,607
	RAY Unit Inventory (WIP)	59,51,43,188	53,15,56,819
4300000	Total	7,43,64,69,827	5,28,66,24,797









SCHEDULE FORMING PART OF BALANCE SHEET

Schedule B-15: Sundry Debtors (Receivables)

	T		Provision for	Net Amount As	Net Amount As
Account Code	Particulars	Gross Amount (Rs.)	Outstanding	on 31st March 2021 (Rs.)	on 31st March
4311000	Receivables for Property Taxes				
	Less Than 3 Years 3 Years to 5 Years			}	
	5 Years to 10 Years				
	10 Years to 15 Years				
	More than 15 Years				1
	Sub - Total Less: State Government	12,27,01,69,164	6,71,38,12,688	5,55,63,56,476	4,87,85,88,077
	Cesses / Levies in Taxes - Control Accounts	1			
	Net Receivables of Property Taxes	12,27,01,69,164	6,71,38,12,688	5,55,63,56,476	4,87,85,88,077
4312000	a. Entertainment Tax				
	Less Than 3 Years				
	3 Years to 5 Years 5 Years to 10 Years				
	. 10 Years to 15 Years				
	More than 15 Years			1	
	Sub - Total	•	•		
	b. Advertisement Tax				
	Less Than 3 Years 3 Years to 5 Years				
	5 Years to 10 Years				
	10 Years to 15 Years	1			
	More than 15 Years				
	Sub - Total			- 1	-
	Less: State Government Cesses / Levies in Taxes - Control Accounts				
	Net Receivables of Other Taxes				
4313000	Receivables for Fees, User Charges a. Water Charges				<u></u>
	Less Than 3 Years				
	3 Years to 5 Years				
	5 Years to 10 Years				
	10 Years to 15 Years More than 15 Years				
	Sub - Total	4,09,56,89,950	2,27,61,59,989	1,81,95,29,961	1,62,53,17,876
	b. Rent & Legse	4,07,30,07,730	2,27,01,37,707	1,61,73,27,761	1,02,53,17,076
	Less Than 3 Years				
	3 Years to 5 Years		ł		
	5 Years to 10 Years			İ	
	10 Years to 15 Years		İ	1	
	More than 15 Years Sub - Total	7,97,69,200	6,50,19,756	1,47,49,444	71 10 005
	C. Door to Door Collection of Waste	7,77,07,200	6,50,17,756	1,47,47,444	-71,18,925
	Less Than 3 Years		ļ		
	3 Years to 5 Years			Ì	i
	5 Years to 10 Years		1	Į	
	10 Years to 15 Years				i
	More than 15 Years Sub - Total	1,43,25,55,056	1	1,43,25,55,056	1 15 70 70 000
	C. Ucense Fees	1,43,23,33,036	-]	1,43,23,33,036	1,15,70,73,022
	Less Than 3 Years		ľ		
	3 Years to 5 Years		ļ		i
	5 Years to 10 Years	1		1	
	10 Years to 15 Years More than 15 Years	1			
	Sub - Total	85,81,89,597	_	85,81,89,597	61,54,53,604
	Net Receivables for Fees, User Charges	6,46,62,03,802	2,34,11,79,745	4,12,50,24,057	3,39,07,25,577
4314000	Receivables from Other Sources				
	Less Than 3 Years More Than 3 Years				j
(314021	Sub - Total Interest Accrued but not due - Municipal Fund	9.70.00.000	- 1	0.70.00.000	175 10 055
	Interest Accrued but not due - Specific Contribution	- 8,79,08,208 3,99,42,965		8,79,08,208 3,99,42,965	4,75,62,059
	Interest Accrued but not due - Special Fund	3,77,42,763	1	3,77,42,703	10,78,18,493
314000	Receivable for HUDCO (R&D Amount)	6,25,000	1	6,25,000	6,25,000
314000	Receivable from M Swipe Technologies Pvt. Ltd.	1,67,247	ĺ	1,67,247	1.67.247
	Sub - Total	12,86,43,420	-	12,86,43,420	15,61,72,799
	Receivables from Government	50.00.00.000		50.00.00.00	
	14th Finance Performance Grant Receivable UADD	58,00,00,000 1,01,68,250		58,00,00,000	58,00,00,000
	15th Finance Grant Receivable	50,50,00,000		1,01,68,250 50,50,00,000	1,01.68,250
	E-Nagarpalika Payment (Amount Deducted from	F	1		
ŀ	Octroi)	17,49,99,972		17,49,99,972	17.49.99,972
	Electricity Deducted from Octrol	-		-	10,10,13,000
	Stamp Duty	77.00,00,000	•	77.00,00,000	77.00,00,000
	Sub - Total	2,04,01,68,222		2,04,01,68,222	1,63,61,81,222
	Net Receivables from Other Sources	2,16,88,11,642		2,16,88,11,642	1,79,23,54,021
(1	otal of Sundry Debtors (Receivables)	20,90,51,84,608	9,05,49,92,434	11,85,01,92,175	10,06,16,67,675



(A)







Schedule B-16: Prepaid Expenses

(Amount in Rupees)

Account Code	Particulars	As on 31st March 2021	As on 31st March 2020
4401000	Establishment		
4402000	Administrative		
4403000	Operation & Maintenance: Insurance (Vehicles)	54,08,476	97,18,50;
	Total Prepaid Expenses	54,08,476	97,18,507



T)



SCHEDULE FORMING PART OF BALANCE SHEET





			(mount in Rupees)
Account Code	Particulars Particulars		As on 31st March
Code		2021	2020
4501000	Cash in Hand	6,92,746	2,70,705
		0,72,740	2,70,703
	Total (Cash & Cheques in hand) - A	6,92,746	2,70,705
4502000			
	Nationalised Banks		
4502201			
4502301	The state of the s		
4502401	Post Offices		
	Treasury		
	Sub-Tote	-	-
	Balance With Bank - Special Funds (GPF)		
4504101	Nationalised Bank		
4504201	Other Scheduled Banks		
4504301	Scheduled Co-operative Banks		
4504401	Post Offices		
	Treasury		
	Sub-Toto	- İ	-
4504000	Balance With Bank - Special Funds (FBF &		
	Contribution Pension)		
	Nationalised Bank		
4504201	Other Scheduled Banks		
	Scheduled Co-operative Banks		
4504401	Post Offices		
	Treasury		
	Sub-Tota	<u> </u>	-
	Balance With Bank - Grant Funds		
	Nationalised Bank		}
	Other Scheduled Banks		
	Scheduled Co-operative Banks		
4506401	Post Offices		
	Treasury		
	Sub-Tota	· -	-
]
	Balance With Bank - Deposit Works		1
4507101.	Nationalised Bank		
1	Other Scheduled Banks		
4507301	Scheduled Co-operative Banks]	
4507401	Post Offices		
ľ	Treasury		
	Sub-Total	-	-
	Total (Cash at Banks) - B	4,73,74,41,694	2,34,66,07,105
	Total Cash & Bank balances	4,73,81,34,440	1,34,68,77,809









Schedule B-18: Loans, Advances and Deposits

(Amount in Rupees)

Account Code	Particulars	As on 31st March 2021	As on 31st March 2020
4601000	Loans and Advances to Employees	-	-
4602000	Employee Provident Fund Loans	-	-
4603000	Loans to Others	4,13,54,81,502	4, 2,61,51,563
4604000	Advances to Suppliers and Contractors - Mobilisation Advances	14,36,74,135	1,11,53,820
4605000	Advances to Employees for Expenses	44,57,322	60,14,176
4606000	Deposit with External Agencies	34,54,05,846	31,70,15,821
	Sub Total	4,62,90,18,806	4,56,03,35,380
	Less: Accumulated Provisions against Loans, Advances and Deposits	-	-
	[Schedule B-18 (a)]	-	-
4600000	Total Loans, Advances and Deposits	4,62,90,18,806	4,56,03,35,380

Schedule B-18 (a): Accumulated Provisions against Loans, Advances and Deposits

Account Code	Particulars	Current Year (Rs.)	Previous Year (Rs.)
	Loans to Others Advances Deposits		
	Total Provisions Loans, Advances and Deposits	-	

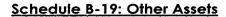


0000000

म्बर्ट.







(Amount in Rupees)

Account Code	Particulars	As on 31st March 2021	As on 31st March 2020
	Deposit Works Other assets control accounts	1,39,44,591	2,13,22,671
4700000	Total	1,39,44,591	2,13,22,671













(Amourt in Rupees)

Account Code	Particulars	As on 31st March 2020	As on 31st March 2019
4801000	Loan Issue Expenses	-	-
٠	Deferred Discount on Issue of Loans	-	-
	Deferred Revenue Expenses	-	-
	Others	-	-
4800000	Total Miscellaneous Expenditure	-	-



(T)

(1)



STATEMENT OF INCOME & EXPENDITURE

FOR THE YEAR 2020-21





				(Amount in Rs.)
	Item / Head of Account	Schedule No	Amount For the year 2020-21 (Rs.)	Amount For the year 2019-20 (Rs.)
Α	INCOME			
	Tax Revenue	IE-1	4,87,94,63,175	5,67,15,08,091
	Assigned Revenues & Compensation	IE-2	5,53,65,54,190	5,81,63,05,938
	Rental Income from Municipal Properties	IE-3	8,43,25,001	4,92,46,263
	Fees & User Charges	IE-4	1,68,74,24,050	1,93,26,72,988
	Sales & Hire Charges	IE-5	3,25,19,571	1,98,40,134
	Revenue Grants, Contributions & Subsidies	IE-6	2,69,75,40,346	2,47,31,29,849
	Income from Investments	IE-7	9,73,81,661	12,92,43,159
	Interest Earned	IE-8	6,29,68,395	9,07,16,567
	Other Income	IE-9	57,12,46,423	57,09,84,641
	Total - INCOME		15,64,94,22,814	16,75,36,47,631
В	EXPENDITURE			
	Establishment Expenses	IE-10	4,17,29,40,890	4,13,41,80,277
	Administrative Expenses	IE-11	63,49,57,282	57,98,71,341
	Operations & Maintenance	IE-12	3,90,11,41,533	3,76,76,03,663
	Interest & Finance Expenses	IE-13	31,57,37,283	28,61,23,624
	Programme Expenses	IE-14	4,00,72,976	4,92,52,077
	Revenue Grants, Contributions & Subsidies	IE-15	48,59,78,615	62,79,90,610
	Provisions & Write off	IE-16	12,71,56,106	1,44,77,42,386
	Miscellaneous Expenses	IE-17	6,89,77,719	2,85,40,243
	Depreciation		2,50,12,02,606	2,44,62,32,030
	Total - EXPENDITURE		12,24,81,65,010	13,36,75,36,249
С	Gross Surplus / (Deficit) of Income over Expanditure before Prior Period Items (A-B)		3,40,12,57,804	3,38,61,11,382
D	Add/Less: Prior Period Items (Net)	IE-18	-	
E	Gross Surplus / (Deficit) of Income over Expenditure after Prior Period Items (C-D)		3,40,12,57,804	3,38,61,11,382
F	Less: Transfer to Reserve Funds		74,58,91,317	79,81,35,163
Н	Net Balance being Surplus / (deficit) carried over to Municipal Fund (E-F-G)		2,65,53,66,487	2,58,79,76,218

Commissioner Indore Municipal Corporation Additional Commissioner - Finance **Indore Municipal Corporation**

INDORE

Olaing Consul

FANNO -002

A. K. Surana & Associates **Handholding Consultants** Surana & Assoc

Place: Indore Date: 23/12/2021

UDIN: 22427705AAAAAF6149

As per Our Report Attached of Even Date

For GDK & Associates **Chartered Accountants** FRN 002159C

> A Anand Jain) **Partner**

M. No. 427705



SCHEDULE FORMING PART OF INCOME AND EXPENDITURE STATEMENT FOR THE PERIOD FROM 1 APRIL, 2020 TO 31ST MARCH, 2021

Schedule IE-1: Tax Revenue

(3)

6

(Amount in Rs.)

THE RESIDENCE OF THE PROPERTY

			(Amount in Rs.)
Account	Particulars	Amount For the	Amount For the
Code	raniculais	year 2020-21	year 2019-20
1100100	D	(Rs.)	(Rs.)
1100100	Property Tax	3,25,24,68,017	3,90,13,82,558
1100201	Water Tax	1,04,35,10,937	1,04,33,06,568
	Sewerage Tax	22,79,35,130	29,56,94,175
1100400	1 = = : : = : : = / : = : :	- 1	-
1100500	Lighting Tax	-	-
1100601	Education Tax	34,09,39,558	41,35,32,265
1100701	Vehicle Tax	_	-
1100801	Tax on Animals	3,400	22,300
	Professional Tax	, , , , ,	22,000
1101100	Advertisement Tax	1,32,85,433	69,09,489
1101200	Filgrimage Tax	-	-
1105100	Octroi & Toll	-	-
1101300	Cess	_	_
1108000	Other Taxes	13,20,700	1,06,60,735
			. , , ,
1100000	Sub-Total	4,87,94,63,175	5,67,15,08,091
1109001	Less: Tax Remission and Refund [Schedule IE-1 (a)]	- 1	-
	Sub-Total	-	
1100000	Total Tax Revenues	4,87,94,63,175	5,67,15,08,091

Schedule IE-1 (A): Remission and Refund of Taxes

Account Code	Particulars	Amount For the year 2020-21 (Rs.)	Amount For the year 2019-20 (Rs.)
	Property Tax	-	-
	Octroi & Toll	_	-
	Cess Income	_	_
	Others	_	_
1109001	Total refund & remission of tax revenues	-	-

Schedule IE-2: Assigned Revenues & Compensation

Account Code	Particulars	Amount For the year 2020-21 (Rs.)	Amount For the year 2019-20 (Rs.)
	Taxes & Duties Collected by others	1,11,62,73,000	1,19,77,36,000
1202000	Compensation in lieu of Taxes / Duties	4,42,02,81,190	4,61,85,69,938
1203000	Compensation in lieu of Concessions	- 1	_
1200000	Total Assigned Revenues & Compensation	5,53,65,54,190	5,81,63,05,938







Schedule IE-3: Rental Income From Municipal Corporation

Account Code	Particulars	Amount For the year 2020-21 (Rs.)	Amount For the year 2019-20 (Rs.)
1301000	Rent from Civic Amenities	7,83,69,120	1,84,73,608
1302000	Rent from Office Buildings	26,600	2,17,23,325
1303000	Rent from Guest Houses	4,390	50
1304000	Rent from Lease Lands	59,24,891	1,15,53,358
1305000	Other Rents		-
	Sub-Total	8,43,25,001	5,17,50,341
	Less: Rent Remission & Refunds	-	25,04,078
	Sub-Total	-	25,04,078
1300000	Total Rental income from Municipal Properties	8,43,25,001	4,92,46,263

Schedule IE-4: Fees & User Charges- Income Head-Wise

Account Code	Particulars	Amount For the year 2020-21	Amount For the year 2019-20
1401000	Empanelment & Registration Charges	(Rs.)	(Rs.) 17,82,01,946
1401100	Licensing Fess	27,74,54,210	19,96,05,666
	Fees for Grant of Permit	43,02,45,776	60.17.90.233
	Fees for Certificate or Extract	83,76,873	94,20,862
	Development Charges	76,23,25,900	74,73,20,274
	Regularization Fees	4.750	1,35,25,736
	Penalties and Fines	1,03,32,992	40,37,620
	Other Fees	77,67,965	1,02,90,989
1405000	User Charges	14,26,844	96,07,342
	Entry Fees (Zoo & Garden)	1,64,20,403	4,73,28,091
	Service / Administrative Charges	13,94,108	2,46,960
	Other Charges	1,77,63,401	11,42,37,824
	Sub-Total	1,68,74,24,050	·
	Less: Remission & Refunds	1,88,74,24,050	1,93,56,13,543
	Sub-Total		29,40,555
	iotal Income from Fees & User Charges	1,68,74,24,050	29,40,555 1, 93,26,72,988

Schedule IE-5: Sale & Hire Charges

Account Code	Particulars	Amount For the year 2020-21 (Rs.)	Amount For the year 2019-20 (Rs.)
	Sale of Products	14,60,298	37,76,750
	Sale of Forms & Publications	1,17,70,024	1,44,09,436
1501200	Sale of Stores & Scrap	75,66,222	41,163
1503000	Sale of Others	1,17,23,028	16.12.785
1504000	Hire Charges of Vehicles	1	- 0,12,700
	Hire charges of Equipments	_	_
	Total Income from Sale & Hire Charges	3,25,19,571	1,98,40,134



13

T)





Schedule IE-6: Revenue Grants, Contributions & Subsidies

Account Code	Particulars	Amount For the year 2020-21 (Rs.)	Amount For the year 2019-20 (Rs.)
1601000 1601002 1601003 1601004 1601010	Grant for Mid Day Meal Revenue Grant Grant for Road Maintenance Grant State Finance Commission Grant for Water Management Other Grants Grant 14th Finance	30,79,36,931 23,85,33,000 7,82,12,000 5,24,84,000 3,74,415 2,02,00,000,000	46,33,30,444 15,43,45,000 4,86,92,000 5,58,60,000 1,405 1,75,09,01,000
1400000	Total Revenue Grants, Contributions & Subsidies	2,69,75,40,346	2,47,31,29,849

Schedule IE-7: Income From Investments-

Account Code	Particulars	Amount For the year 2020-21	Amount For the year 2019-20 (Rs.) 12,92,43,159
1701000	interest on Investments - General Fund	9,73,81,661	12,92,43,139
1702000	Dividend	1	_
1703000	Income from project taken up on Commercial basis	-	-
1704000	Profit in sale of Investments	-	-
1708000			
	Total Income from Investments	9,73,81,661	12,92,43,159

Schedule IE-8: Interest Earned

Account Code	Particulars	Amount For the year 2020-21 (Rs.)	Amount For the year 2019-20 (Rs.)
1711000	Interest from Bank Accounts	6,26,10,662	9,07,16,567
1712000	Interest on Loans and Advances to Employees	-	_
1713000	Interest on Loans to Others	2.57.733	_
	Other Interest	3,57,733	0.07.17.57
	Total- Interest Earned	6,29,68,395	9,07,16,567



(F)





Schedule IE-9: Other Income

ر الله

(Z)

Account Code	Particulars	Amount For the year 2020-21 (Rs.)	Amount For the year 2019-20 (Rs.)
1801000	Deposits Forfeited	-	•
1801100	Lapsed Deposits	-	-
1802000	Insurance Claim Recovery	-	-
1803000	Profit on Disposal of Fixed Assets	-	-
1804000	Recovery from Employees	-	-
1805000	Unclaimed Refund/ Liabilities	-	-
1806000	Excess Provision Written Back	-	-
1808000	Miscellaneous Income	28,64,768	1,20,68,937
	Deferred Income (Transferred from Capital Reserve for Depreciation on Assets out Grant Fund)	56,83,8 1,655	55,89,15,704
1800000	Total Other Income	57,12,46,423	57,09,84,641







SCHEDULE FORMING PART OF INCOME AND EXPENDITURE STATEMENT FOR THE PERIOD FROM 1 APRIL, 2020 TO 31ST MARCH, 2021

Schedule IE-10: Establishment Expenses

Account Code	Particulars	Amount For the year 2020-21 (Rs.)	Amount For the year 2019-20 (Rs.)
2101000	Salaries, Wages and Bonus Benefits and Allowances	3,19,07,37,868	3,59,21,78,337
2102000	Benefits and Allowances	24,24,53,960	32,39,73,194
2103000	 Pension	60,11,60,817	6,61,30,863
2.10000	Other Terminal & Retirement Benefits	13,85,88,245	15,18,97,882
	Total Establishment Expenses	4,17,29,40,890	4,13,41,80,277

Schedule IE-11: Administrative Expenses

Account Code	Particulars	Amount For the year 2020-21 (Rs.)	Amount For the year 2019-20 (Rs.)
2201000	Rent Rates and Taxes	-	2,00,84,546
2201100	Office Maintenance	8,03,953	26,15,404
2201700	Communication Expenses	1,42,14,218	1,74,81,104
2201200	Computerization Expenses-eGovernance	2,22,35,355	2,94,70,496
2201240	Books & Periodicals	3,78,480	5,46,737
	Printing & Stationery	26,28,803	89,42,804
2202100	Conveyance & POL Expenses	37,00,44,280	33,85,71,530
2203000		1,63,72,071	1,74,52,007
2204000	Insurance	-	4,00,00,000
2205000	Audit Fees	45,97,712	3,08,997
2205100	Legal Expenses	3,88,76,977	2,89,22,546
2205200	Professional and Other Fees	9,37,93,616	6,80,43,070
2206000	Advertisement & Publicity	7,07,70,010	-
2206100	Membership & Subscriptions	7,10,11,818	74,32,100
2208C00	Other Administrative Expenses		57,98,71,341
2200000	Total Administrative Expenses	63,49,57,282	37,70,71,041

Schedule IE-12: Operations & Maintenance

Account Code	Particulars	Amount For the year 2020-21 (Rs.)	Amount For the year 2019-20 (Rs.)	
	Power & Fuel	1,87,43,90,750	2,28,02,65,664	
		13,92,74,515	8,24,04,585	
2302000	Emergency Water Supply	10,91,09,259	18,63,56,057	
2303000	Consumption of Stores	25,98,49,386	33,85,49,955	
2304000	Hire Charges	80.72.28.547	45,27,15,462	
2305000	Repairs & Maintenance-Infrastructure Assets	31,71,15,852	24.09,46,366	
2305100	Repairs & Maintenance- Civic Amenities	4,48,71,543	4,21,76,061	
2305200	Repairs & Maintenance- Buildings	67,29,371	3,23,11,521	
2305300	Repairs & Maintenance- Vehicles	67,29,371	1,80,672	
2305400	Repairs & Maintenance- Furniture	0.07 (41	16.98.302	
2305500	Repairs & Maintenance- Office Equipment	3,97,641		
2305900	Repairs & Maintenance- Others	14,63,05,508	5,24,40,995	
2308000	Other Operating & Maintenance Expenses	19,58,69,161	5,75,58,023	
2300000	Total Operations & Maintenance Expenses	3,90,11,41,533	3,76,76,03,663	

INDORE) ☆

6

Cord

(13)



Schedule IE-13: Interest & Finance Charges

Account Code	Particulars	Amount For the year 2020-21 (Rs.)	Amount For the year 2019-20 (Rs.)
2401000	Interest on Loans from Central Government	-	-
2402000	Interest on Loans from State Government	-	-
2403000	Interest on Loans from Government Bodies & Association	27,18,84,510	28,02,23,713
2404000	Interest on Loans from International Agencies	-	_
2405000	Interest on Loans from Banks & Other Financial Institutions (Over Draft & Term Loan)	3,93,72,843	58,99,911
2406000	Other Interest	44,79,930	-
2407000	Bank Charges	-	-
2408000	Other Finance Expenses	_	-
2400000	Total Interest & Finance Charges	31,57,37,283	28,61,23,624

Schedule IE-14: Programme Expenses

(F)

(0)

Account Code	Particulars	Amount For the year 2020-21 (Rs.)	Amount For the year 2019-20 (Rs.)
2501000	Election Expenses	12,28,433	99,650
2501002	Mid Day Meal in Government School	-	-
2501003	Dr. Shyama Prasad Mukherjee Accidental Insurance Scheme (For Citizen of Indore)	-	-
2502000	Own Programs	3,78,19,513	4,42,11,143
2503000	Share in Programs of Others	10,25,030	49,41,284
2500000	Total Programme Expenses	4,00,72,976	4,92,52,077

Schedule IE-15: Revenue Grants, Contributions & Subsidies

Account Code	Particulars	Amount For the year 2020-21 (Rs.)	Amount For the year 2019-20 (Rs.)
2601000	Grant	31,22,81,675	46,33,30,444
2602000	Contributions	-	-
2603000	Subsidies (Specify details)	17,36,96,940	16,46,60,166
2600000	Total Revenue Grants, Contributions & Subsidies	48,59,78,615	62,79,90,610

Schedule IE-16: Provisions & Write Off

Account Code	Particulars	Amount For the year 2020-21 (Rs.)	Amount For the year 2019-20 (Rs.)
2701000	Provisions for doubtful receivables	-	1,03,91,92,529
2702000	Provisions for Other Assets	-	_
2703000	Revenues written off	12,71,56,106	40,85,49,857
2704000	Assets written off	- 1	· · · · · · · · · · · · · · · · · · ·
2705000	Miscellaneous Expenses written off	-	<u>-</u>
	Total Provisions & Write off	12,71,56,106	1,44,77,42,386

Schedule IE-17: Miscellaneous Expenses

Account Code	Particulars	Amount For the year 2020-21 (Rs.)	Amount For the year 2019-20 (Rs.)	
2711000	Loss on disposal of Assets	_		SSO.
2712000	Loss on disposal of Investments Other Miscellaneous Expenses	-	(t)	
2718000	Other Miscellaneous Expenses	6,89,77,719	2,85,40,243	man a
2718001	Assets written off	-	((★ _ (1.
2710000	Total Miscellaneous Expenses	6.89.77.719	2.85.40.243	/



Schedule IE-18: Prior Period Items (Net)

Account Code	Particulars	Amount For the year 2020-21 (Rs.)	Amount For the year 2019-20 (Rs.)
	Income		
	Taxes Other-Revenues	-	-
	Recovery of Revenues written off	-	-
	Other Income	-	-
	Sub - Total Income (a)	-	-
	<u>Expenses</u>		
2855000	Refund of Taxes	-	ļ <u>-</u>
2856000	Refund of Other Revenues	-	-
2857000	Other Expenses	-	-
	Sub - Total Expenses (b)	-	-
	Total Prior Period (Net) (a-b)	-	•



.

1



CASH FLOW STATEMENT

FOR THE YEAR 2020-21

STATEMENT OF CASHFLOW

(As at 31 March 2021)

(City)

Table)

(J)

(F)

0



<u></u>				V(8-)
Particulars	Current	Year (Rs.)	i revious	Year (Rs.)
 [A] Cash Flows from Operating Activities	**			
Gross Surplus Over Expenditure		3,40,12,57,804		3,38,61,11,382
Add: Adjustments For		0, 10, 12,0, 700 .		
Depreciation	2,50,12,02,606		2,44,62,32,030	
Interest And Finance Expenses	31,57,37,283	2,81,69,39,888	28,61,23,624	2,73,23,55,654
Inherest And findace Expenses	31,37,37,203	2,01,07,07,000	20,01,20,024	2,70,20,00,00
Less: Adjustments For				
Investment Income	9,73,81,661	•	12.92,43,159	
Interest Income Received	6,29,68,395	-16,03,50,057	9,07,16,567	-21,99,59,726
Interest income Received	0,27,00,373	-10,03,30,037	7,07,10,007	-21,77,07,720
Adjusted Income Over Expenditure Before				
Effecting Changes in Current Assets And Current				
Liabilities And Extraordinary Items		6,05,78,47,635		5,89,85,07,309
Changes in Current Assets And Current Liabilities				
(Increase)/Decrease In Sundry Debtors	-1,78,85,24,499		-1.66.43 00.554	-
(Increase)/Decrease in Stock in Hand	1			
,	-2,14,98,45,030		-3,09,63 52,833	
(Increase)/Decrease in Prepaid Expenses	43,10,031		-11 08,170	
(Increase)/Decrease In Other Current Assets	73,78,080	-3,92,66,81,418	-24 88,450	-4,76,42,50,008
		ĺ	, , , , , , , , ,	
(Decrease)/Increase In Deposits Received	43,11,99,514		17,75.24,041	
(Decrease)/Increase In Deposits Work	4,67,80,003		1,84,57,649	
(Decrease)/Increase In Other Current Liabilities	-85,15,64,064		1,32,68,23,111	
(Decrease)/Increase In Provisions	51,58,144	-36,84,26,403	33,18,317	1,52,61,23,119
Extra ordinary items (please specify)				
Net Cash Generated from / (Used in) Operating				
Activities [A]		1,76,27,39,813		2,66,03,80,420
		, , , , , , , , , , , , , , , , , , , ,		
[B] Cash Flows from Investing Activities]		
Purchase Of Fixed Assets And Cwip	-4,17,54,04,109	İ	-5,07,63,39,026	
Increase/(Decrease) In Municipal Fund	-12,63,55,464	1	-1,10,59,37,266	
Increase/(Decrease) In Special Funds/ Grants	1,13,76,15,672		27,81,26,065	
Increase/(Decrease) In Earmarked Funds	-2,56,87,997		1,64,46,824	
Sale/(Purchase) Of Investments	· ·	-3.48,13,91,984	22,59,51,686	-5.66.17.41.717
Sale/(Forchase) of investments	-29,15,60,086	-3,40,13,71,704	22,37,31,000	-5,00,17,41,717
Add:			·	
Investment Income Received	0.72.01.771		12.92, 13,159	
	9,73,81,661	14.02.50.057		21,99,59,726
Interest Income Received Net cash generated from/(used in) investing	6,29,68,395	16,03,50,057	9,07,16,567	21,77,37,720
activities [B]		-3,32,10,41,927	İ	-5,44,17,81,991
[C] Cash flows from Financing Activities				
Add:				
Loans From Banks/Others Received (Unsecured &				
Secured)	3,20,00,00,000		12,21,07,000	
Transfer to Reserve	1,39,12,90,913		2,28,49,:'9,785	
Loan Recovered From Employees	-	4,59,12,90,913	-	2,40,70,86,785
·				
Less:				
Deposits Made	2,83,90,025		3,36,60,871	
Repayment of Loan (Unsecured & Secured)	25,73,11,461	i	43,71,18,420	
Loans & Advances to Employess			-17.56,395	
• • •	-15,56,854	•		
oans to Others	4,18,50,254		37,(17,482	75.00.74.000
nterest & Finance Expenses	31,57,37,283	-64,17,32,169	28,61,23,624	-75,88,74,002
Net Cash Generated From/(Used In) Financing				
ver Cash Generated From/(Used in) Financing Activities [C]		3,94,95,58,744	,	1,64,82,12,782
Net Increase /(Decrease) In Cash And Cash		0,77,70,00,744		1,0-1,02,12,102
Equivalents (A+B+C)		2,39,12,56,631		-1,13,31,88,788
Cash And Cash Equivalent At Beginning Of The				
Period		2,34,68,77,809		3,48,00,66,598
Cash and cash equivalent at end of the period		4,73,81,34,440		2,34,68,77,809
Cash and cash equivalent at the end of the year			1	
comprises of the following discount salances at				
the end of the year:		İ		
ash balance	6,92,746		2,70,705	
Stank BORINE (* (*	4,73,74,41,694		2,34,66,07,105	· · · · · · · · · · · · · · · · · · ·
1/2/ 1/2/				

FINANCIAL PERFORMANCE INDICATORS

FOR THE YEAR 2020-21

FINANCIAL PERFORMANCE INDICATORS

FOR THE FINANCIAL YEAR 2020-21

()

1

(The

(H)

(Lead



Sr. No.	Particulars	Current Year	Previous Year
A	Income Ratios		
1	Tax Revenue to Total Income Ratio (%)	31. 8	33.85
2	Property & Other Taxes to Total Income Ratio (%)	31.09	33.75
3	Octroi/Cess to Total Income Ratio (%)	28.25	27.57
4	Assigned Revenues & Compensations to Total Income Ratio (%)	35.38	34.72
5	Rental Income from Municipal Properties to Total Income Ratio (%)	0.54	0.29
6	Fees & User Charges to Total Income Ratio (%)	10.78	11.54
	Revenue Grants, Contributions & Subsidies to Total	17.614	147/
7	Income Ratio (%)	17.2!4	14.76
В	Expense Ratios	04.7	24.68
8	Establishment Expenses to Total Income Ratio (%)	26.67	
9	Administrative Expenses to Total Income Ratio (%)	4.06	3.46
10	Operations & Maintenance to Total Income Ratio (%)	24.53	22.49
	Interest Expense to Total Income Ratio (%)	2.02	1.71
c	Net Income Ratios		
12	Cash Surplus / Deficit to Total Income Ratio (%)	34.08	37.68
D	Efficiency Ratios		
13	Gross Property Tax Receivables Ratio (No. of Days)	1172.CO	917.72
14	Gross Cess Receivables Ratio (No. of Days)	N.A.	N.A.
15	Property Tax Receivable to Property Tax Income Ratio (%)	321.10	251.43
16	Cess Receivable to Cess Income Ratio (%)	N.A.	N.A.
17	Operations & Maintenance to Gross Fixed Assets Ratio (%)	9.23	9.46
18	Interest Expense to Loans Ratio (%)	4.87	8.08
E	Leverage Ratios		
19	Loans to Reserves Ratio or Debt-Equity Ratio (times)	0.14	0.09
20	Interest Coverage Ratio (times)	17.87	23.06
21	Debt Service Coverage Ratio (times)	8.1 ?	11.16
F	Investment Ratios		
	Earmarked Fund Investments to Earmarked Funds Ratio	40.43	38.25
22	(%)	62.43	5.56
23	Interest on Investments Ratio (%)	3.7.2	3.30
G	Liquidity Ratio	3.6:2	2.69
24	Current Assets to Current Liabilities Ratio (times)	3.6.2	2.07
H	Asset Ratios	53.88	58.63
	Fixed Assets to Total Assets Ratio (%)	33.3()	
	Performance Ratios Income per Employee (Rs.)	724443.24	952994.75
26		566992.18	760383.18
(5.87)	Income per strizen (Rs.)	5027.12	7631.69
/28 投資C	PRISE TENTULE PER CHIZEN III (Rs.)	3934.52	6089.23

ACCOUNTING POLICIES & NOTES ON ACCOUNTS

FOR THE YEAR 2020-21

Accounting Policies (Schedule B - 21)

The significant Accounting Policies and Principles adopted for compiling Income and Expenditure & Balance Sheet of IMC as on 31.03.2021 covers the following:

1.0 Income

) ()

(III)

INDORE

1.1. Property Taxes

- a) Revenue in respect of Property and Other Related Taxes including surcharge are recognized in the period in which they become due.
- b) In case of new or changes in assessments, it is taken as accrued in the month in which the demand is served.

1.2. Water Supply

- a) Revenue in respect of Water Tax, Water Supply Charges, Meter Rent, are recognized in the period in which they become due, i.e., when the bills are raised.
- b) Revenue in respect of Connection Charges for Water Supply is recognize 1 on cash basis.
- c) Revenue in respect of Water Tanker Charges and Road Damage Recovery Charges, Penalties are recognized on cash basis.
- d) Revenue in respect of Notice Fee, Warrant Fee, and Other Fees are recognized when the bills for the same are raised.

1.3. Solid Waste Management Fees

Revenue in respect of Solid Waste Management fee and charges, where separately levied by the IMC (and not included under any other tax) are recognized in the period in which they become due.

1.4. Rentals, Fees, and Other Sources of Income

- a) Revenues in respect of rent from municipal properties are recognized when accrued, based on terms of lease/ rent agreement.
- Revenue in respect of renewal Trade License Fees are recognized on cash basis.
- c) Revenues in respect of Profession Tax on Organizations / entities, where levied, are recognized on cash basis.
- d) Revenue in respect of advertisement fee are recognized when accrued based on terms of lease/ rent agreement.
- e) Other income, in respect of which demand is ascertainable and can be raised in regular course of operations of the IMC, is recognized in the period in which they become due and bills are raised.
- f) Other Income, which are of an uncertain nature or for which the amount is not ascertainable or where demand is not raised in regular course of operations of the IMC, are recognized on actual cash basis.
- g) Revenue in respect of Property Transfer Charges are recognized on cash basis.
- h) Revenue in respect of collection charges or share in collection made by IMC or by any other agency on behalf of State Government are recognized on receipt.
- i) Revenue in respect of rent of equipment provided to the contractors and deducted from their bills is recognized when the deductions are made.

Revenue in speci of dispensaries fees and/or hire charges in respect of ambulance, special artificial receipt.

1.5. Common Accounting Principles Concerning Income Accounting

The following principles apply uniformly on income from Property and Other Taxes, Water Supply and Rentals, Fees and Other Sources of Income:

- a) Interest element and Penalties, if any, in demand are reckoned on receipt.
- b) Revenue in respect of Notice Fee and Other Fees charged is recognized v/hen the bills for the same are raised.
- c) Refunds, remissions of taxes for the current year are adjusted against the income and if pertain to previous years then it is treated as prior period item.
- d) Write-off of taxes is adjusted against the provisions made.
- e) Demands raised with retrospective effect are treated as prior period income to the extent it pertains to earlier years.
- Demand raised arising out of change in self-assessment of properties is treated as 'Change in Demand' and is accounted for as income relating to previous year to the extent it pertains to earlier years.
- g) Refunds, remissions of all kind of incomes for the current year is adjusted against the income and if pertain to previous years then it treated as prior period item
- h) Write-offs of Other Incomes is adjusted against the provisions made.
- Any subsequent collection or recovery of all kinds of receivables, which were already written off, is recognized as a 'Prior Period Income'.
- j) In case collection of any income is under litigation, the same is not accrued but a disclosure is made in the Notes to Accounts.
- k) Any additional provision for demand outstanding required to be made during the year is recognized as expenditure and any excess provision written back during the year is recognized as income of the IMC.
- 1.6. The Earnest Money Deposit and Security Deposit received if forfeited is recognized as income when the right for claiming refund of deposit has expired.

1.7 Provisions for Arrears of Income

(00)

Sec. of

(The same

000

The age-wise analysis of all receivables on account of taxes, fees, rental and charges is made and provision is made at the rates stated herein below, at the yearend and disclosed ir Notes forming part of the annual financial statements.

Particulars		Provision (in %)					
Service / Activity	< 1 Year	1 to 2 Years	2 to 3 Years	3 to 4 Years	4 to 5 Years	> 5 Years	
Property, and related, taxes	NIL	NIL	25%	50%	75%	100%	
Water, Sewerage, Solid Waste Management Fee and Charges	NIL	NIL	25%	50%	75%	100%	
Lease, Rentals	NIL	NIL	25%	50%	75%	100%	
All Other Accrued Revenues	NIL	25%	50%	100%	1 00%	100%	
Closed, Sick Industries 9 Stablishment	100%						

1.8 Grants

1.8.1. Revenue Grant

- a) General purpose Grants of a revenue nature are recognized on accrual basis.
- b) Grants received or receivable in respect of specific revenue expenditure are recognized as income in the accounting year in which the corresponding revenue expenditure is charged to the Income and Expenditure Account.

1.8.2. Capital Grant

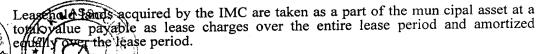
- a) Grants received towards capital expenditure are accounted on accrual basis. The amount is initially be credited to a Capital Grant head under 'Liabilities' and on acquisition/ construction of the asset the value of the amount so spent is debited to the liability head by corresponding credit to 'Grant Against Fixed Assets'.
- b) Capital Grants received as a nodal agency or as implementing agency for an intended purpose, which does not, result in creation of assets with ownership rights for the IMC are treated as a liability till such time it is used for the intendec purpose. Upon utilisation for the intended purpose, the extent of liability is reduced with the value of such utilization.
- c) Grants in the form of non-monetary assets (such as fixed assets given at a concessional rate) is accounted for on the basis of the acquisition cost. In case a non-monetary asset is received free of cost, it is recorded at a nominal value (Rupee One).
- d) Income on investments made from 'Specific Grants received in advance' is recognized and credited to the Specific Grant, whenever accrued. Profit/loss, if any, arising on disposal of investments made from the 'Specific Grant received in advance' is recognized and credited/debited to the Specific Grant.

1.9 Assets

1.9.1 Fixed Assets

Fixed assets include Land: Parks; Buildings; Roads and Bridges; Waterworks; Bore Wells; Sewerage and Drainage; Public Lighting; Luminary & Electrical Fittings; Furniture, Fixtures, Fittings; Electrical Appliances; Office & Other Equipments; Computer Hardware, Vehicles etc.

- a) Fixed Assets are carried at cost less accumulated depreciation. The cost of fixed assets include cost incurred/money spent in acquiring or installing or constructing fixed asset, interest on borrowings directly attributable to acquisition or construction of qualifying fixed assets up to the date of commissioning of the assets and other incidental and indirect expenses incurred up to that month.
- b) Any addition to or improvement to the fixed asset that results in increasing the utility or useful life of the asset is capitalized and included in the cost of fixed asset.
- c) Any Fixed Asset, which has been acquired free of cost or in respect of which no payment has been made, is accounted for at nominal value of Re. 1/-.
- d) All assets costing less than Rs.5,000 (Rupees Five thousands) are expensed/charged to Income & Expenditure Account in the year of purchase, except in case of Furniture & Fixtures.
- e) An increase in net book value arising on revaluation is credited to a reserve account under the Municipal fund as 'Revaluation Reserve Account'. A decrease in net book value arising on revaluation of fixed assets is charged to Income and Expenditure accounts.
- f) Valuation of land is made as under:
 - I. Land acquired through purchase is recorded on the basis of aggregate of purchase price paid/ payable and other costs incidental to acquisition.





- III. Lands that are acquired free of cost from the government or provided by individuals or institutions under endowment for specific purposes are accounted for at Re. One. Where the ownership of the lands has not been transferred in favour of the IMC, but the land is in the permissive possession of the IMC, such lands is included in the Register of Land with Re One as its value.
- IV. Cost of land improvements such as levelling, filling or any other developmental activity is capitalised as a part of the cost of land.
- g) All lands that are under encroachment and where it is not possible to have the land evacuated, provision is made on the cost of land as decided. If the encroachment is for more than two years, provision equal to ninety five percent (95%) of the carrying amount is made
- h) Parks and Playgrounds are accounted for as under: Land pertains to Parks and Playgrounds including the cost of development of land and other amenities in Parks and Playgrounds taken under 'Parks and Playgrounds.
- Statues and Heritage Assets Statues and valuable works of art are valued at the original cost. In case, the original cost is not available or the items have been gifted to the corporation, the value is taken at Re. One. Heritage buildings declared through Gazette Notification are booked under this head and valued at book value/cost of the material date and no depreciation is charged. However, in case of capital improvements after the building has been so notified, depreciation at the normal rate of buildings is charged.
- Intangible assets include computer software, which is valued at cost plus cost of staff time and consultants costs incurred, in implementing the software, if any. It is capitalized, only when the intangible asset is developed, and which can be used by IMC over a period of time to derive economic benefits from it. Otherwise the entire amount is charged to revenue, in the year in which it is incurred. The intangible assets are depreciated over a period of five years or useful life, whichever is earlie

1.10 Public Works

- a) The cost of fixed assets include:
 - i Cost incurred/amount spent in acquiring or installing or constructing fixed asset,
 - ii Interest on borrowings attributable to acquisition or construction of qualifying fixed assets up to the date of commissioning of the assets, and
 - iii Other incidental expenses incurred up to that date of bringing the asset to use.
- b) Any addition to or improvement to the fixed asset that results in increasing the utility or capacity or useful life of the asset is capitalized and included in the cost of asset. Expenditure in the nature of repairs and maintenance incurred to maintain the asset and sustain its functioning or the benefit of which is less than a year, is treated as revenue expenditure in the year of incurrence.

1.11 Capital Work In Progress (CWIP)

Assets in the nature of civil works and equipment/machinery, requiring erection/installation, are accounted for as 'Capital Work-In-Progress'. Upon completion of the civil works and installation of machinery the value is transferred to the respective asset account under fixed assets. The value of each work-in-progress includes the direct cost on material, labour, stores, and advances to suppliers for material and others. Where an asset is created with borrowed funds the interest paid/accrued as on the day of the valuation is ac ded to the total value of the work-in-progress.

1.12 Depreciation

a) Depreciation provided at Straight Line Method at the rates prescribed in MPMAM. an Accounting Year and at half the rates which are useful edge or after October 1 of an Accounting Year.

INDORE

c) Depreciation is provided at full rates for assets, which are disposed on or after October 1 of an Accounting Year. Depreciation is provided at half the rates for assets, which are disposed before October 1 of an Accounting Year.

akishir sa**u** 1.553 MACASA

- d) Assets recorded in the register but not physically available are written off after a period of five years.
- e) Depreciation on assets on which government grant has been received, is calculated on the gross value of fixed asset i.e. without deducting the grant amount from asset value. The grant so received is charged to the income and expenditure statement in the same proportion as the depreciation charged on such assets.
- f) For the purpose of Depreciation useful life of the assets as per MPMAM as follows:

Fixed Assets	Useful life (in Years)
Parks and Playgrounds Amenities to Parks	5 ´
Building	30
Bridges & Culverts	20
Roads & Pavements Concrete	7
Road (Bituminus road over jhama metal / stone metal	3
Drains & Sewerage	15
Water Ways and Water Work, Distribution & Rising Mains	40
Reservoirs & Overhead Tanks	40
Public Lighting	10
Plant & Machinery	10
Earth Moving & Construction Equipment	10
Light & Heavy Vehicles	10
Other Vehicles	3
Office and Other Equipments	10
Furniture, Fixture, Fitting and Electrical Appliances	10

1.13 Investment

7

1

- a) Investments are recognized at cost. It includes cost incurred in acquiring investment and other incidental expenses incurred for its acquisition.
- b) All long-term investments are carried / stated at their cost.
- c) Short-term investments are carried at their cost or market value (if quoted) whichever is lower.
- d) Interest on investments is recognized as and when due.
- e) Dividend on investments is recognized on cash basis
- f) Profit/loss, if any, arising on disposal of investment (net of selling expense such as commission, brokerage, etc) from the Municipal Fund are recognized in the year of disposal
- g) Income on investments made from Special Fund and Grants under specific Scheme is recognized and credited to Special Fund and Grants under Specific Scheme respectively, whenever accrued. Profit/loss, if any, arising on disposal of investments (net of selling expense such as commission, brokerage, etc) made from the Special Fund and Grants under specific Scheme is recognized and credited/debited to Special Fund Account and Grant under specific scheme Account respectively

1.14 Stores:

Expenditure in respect of material, equipment, etc., procured is recognized on a mission of bill by the IMC. The cost of the include purchase price including expenditure incurred to bring the inventories in the inventories include purchase price including expenditure incurred to bring the inventories in the same are valued by applying FIFO method.

NDORE

1.15 Other Expenditures

TELEP

-96

1.15.1 Employees Related Expenditures

- a) Expenses on Salaries (for regular and daily wages staff) and other allowances are recognized as and when they are due for payment.
- b) Statutory deductions from salaries including those for income tax, profession tax, provident fund contribution, are recognized as liability in the period in which the corresponding salary is recognized.
- c) Leave encashment/Pension is recognized as and when they are due for payment.
- d) Interest receivable on loans given to employees is recognized as revenue at the end of the period in which these have accrued. Penal interest leviable on default in repayment of principal or payment towards interest shall be recognized on accrued basis.
- e) Bonus, ex-gratia, overtime allowance, other allowances and reimbursements to the employees are recognized as and when they are due for payment.
- f) Contribution due towards Pension and other retirement benefit funds is recognized as an expense and a liability.

1.15.2. Other Revenue Expenditures

- a) Other Revenue Expenditures is treated as expenditures in the period in which they are incurred.
- b) Provisions are made at the year-end for all bills received up to a cutoff date.
- c) Any expenditure for which the payment has been made in the current period but the benefit and/or service is likely to arise in a future period is treated as expenditure for the period in which its benefit arises and/or services are received. i.e Amount paid in advance (say for insurance) is treated as prepaid and shown as current assets in the Balance Sheet.

1.16 Borrowings

- a) Interest expenditure on loan is recognized on accrual basis.
- b) Interest on borrowings directly attributable to acquisition or construction of qualifying fixed assets up to the date of commissioning of the assets is capitalized.

1.17 Special Funds

- a) Special Funds are treated as a liability on their creation.
- b) Any expenditure of a revenue nature, which is incurred specifically on scheme/project for which a Special Fund has been created, is charged to that Special Fund.
- c) On completion of the construction of a fixed asset and/or on acquisition of a fixed asset out of a Special Fund, the amount equivalent to the cost of such fixed asset is transferred from the respective Special Fund to the Grant against Asset Account. Amount proportionate to depreciation of the asset is credited to the above account every year.

1.18 Lease

- a) Leases are of two types finance lease and operating lease. In a finance lease, the lessor transfers substantially all the risks and rewards incident to ownership of an asset. An operating lease is a lease other than a finance lease.
- b) When an IMC (as a lessor) have granted an asset on lease, effecting the lease agreement as a **finance lease**, then it have relinquished all the risks and rewards incident to ownership.
 - The IMC as a lessor consider the lease in the balance sheet as receivable at the agreed value and recognise the transaction of relinquishing the rights as a disposal of asset so had as a sale of properties.



- ii Of the lease payments received, the IMC recognizes the finance income on a systematic and rational basis and recognise the same as an incomε for the year.
- iii No depreciation is provided by the IMC (as a lessor) when the lease is of a finance lease.
- c) When IMC (as a lessor) has granted an asset on lease, effecting the lease agreement as a operating lease, then it has not relinquished all the risks and rewards incident to ownership.
 - I. All leased assets under an operating lease are recognized as an asset, still owned by the IMC, under the group fixed assets, but are separately disclosed.
 - II. Lease Income is recognized in the statement of Income & Expenditure on accrual basis.
 - III. Depreciation is provided on the leased assets in the same manner as provided for any asset of that class under direct control of the IMC.



4

R)

Vij

(1)



INDORE MUNICIPAL CORPORATION NOTES TO THE ANNUAL FINANCIAL STATEMENTS FOR THE FINANCIAL YEAR 2020-21

1. Municipal (General) Fund:

Municipal fund comprises of the opening balance as on 01.04.2020 plus the surplus as per Income & Expenditure account and the transfer to IMC contribution to Grants Expenditures.

2. Earmarked Fund:

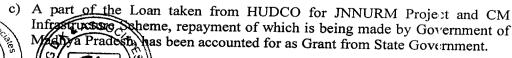
- 2.1 General Provident Fund: Amount of GPF deducted from employees salary has been accounted for under Earmarked funds. The amount of GPF payable has been taken as liability on the basis of records, in the form of GPF registers, kept employee wise, available at HO and the Health Department of IMC. Loans given to employees against GPF, Grain Loan, and Goga Navmi Loan have been adjusted from their respective balances and only net amount has been accounted for as liability in the Balance Sheet. During the financial year 2020-21 interest on GPF has been provided @ 7.10% per annum.
- 2.2 Pension Fund: Pension fund pertains to the deductions made from salaries of the Employee towards Contributory Pension Fund Scheme. The contribution equivalent to the amount deducted from Employee's salary i.e. Rs. 1,78,66,316/has not been made so far by IMC.
- 2.3 Family Benefit Fund: Family Benefit Fund pertains to the fund created by contribution from employees for benefit of family members, at the time of death of employees. The balance is arrived at by adding contribution made and deducting payment out of fund during the financial year 2020-21.

3. Reserve:

3.1 Capital Contribution and Capital Reserve: Assets under Building, Roads, Bridges, Sewerage and Drainage, Public Lighting, Plant and Machinery, Vehicle, Office and Other Equipments, Furniture & Fixtures, Parks and Playgrounds etc. were identified to have been built from Grant funds, from the government and have been separately reflected in the Fixed Assets Schedule and the Balance sheet, the corresponding figure has been credited to the Capital Contribution and the amount equivalent to the depreciation or any other adjustments, made on such assets has been reduced from above account.

The corresponding amount in Capital Work in Progress under Project Uday and Other Grant Funds has been credited to Capital Reserve Account.

- 3.2 Statutory Reserve: Statutory Reserve represents the transfer of 5% of Recurring Income.
- 4. Grant:
- 4.1 Un-utilised Grant:
 - a) Grants received from Central, State, Local Government and Other organizations have been accounted for on the basis of receipts in Bank Accounts. All the interest received in Bank Accounts, wherever maintained separately has been duly accounted for. If a grant has been received from Central, State and Local Bodies in same bank account, interest received has been accounted for against Grant from Central Government. All the grant accounts are subject to scrutiny and adjustments arising, if any.
 - b) Grants received for AMRUT and PMAY Projects are classified under Grants from Central Government since both the Projects are monitored by Central Government.





NOTES TO THE ANNUAL FINANCIAL STATEMENTS FOR THE FINANCIAL YEAR 2020-21

- d) During the financial year 2015-16 Indore Smart City Development Limited has issued equity shares of Rs. 51,78,00,000/- to IMC, against the grant received by the company from Central Government. The same has been accounted for as Grant from the Central Government.
- 5. Secured Loan: Secured loans include followings:
- 5.1 Overdraft Limit from State Bank of India: During the FY 2020-21 IMC has only one OD limit of Rs. 12.82 Crores from State Bank of India secured against FDR.
- 5.2 Term Loan: During the FY 2020-21 IMC has availed term loans of Rs. 150 crores and 170 crores respectively from State Bank of India. Out of these an amount of Rs. 200 Crores has been utilized for PMAY projects and balance is for other development works of IMC. The loans are secured by
 - a) First charge on hypothecation of receivables of the State Government of Madhya Pradesh to be received in the form of compensation in lieu of Octroi to Indore Municipal Corporation.
 - b) First exclusive charge on the escrow account on which compensation amount to be received from the State Government of M.P. (Assignment of future Cash Flow of Compensation to be received in lieu of Octroi)
 - c) First charge on the Debt Service Reserve Account, Sinking Fund Account and other reserves and bank accounts related to TL wherever maintained.
- 5.3 Municipal Bond: During the FY 2018-19 IMC has issued Muni Bond of Rs. 139.90 Crores on cut off coupon rate of 9.25% for its share under various projects of AMRUT Mission. Summary of Bond Issued is as under:

Issuer	Municipal Corporation, Indore			
Total Issue Size	Rs. 139.90 Crores			
Basic Issue Size	Rs. 100 Crores			
Green Shoe	Rs. 39.90 Crores			
Incentive Received from	Rs. 18.187 Crores			
Government				
Tenor	10 Years			
Rating	AA by two Rating Agencies			
Coupon Rate	9.25% p.a.			
Coupon Type	Fixed			
Coupon Payment Frequency	Half Yearly From the Date of Allotment			
Redemption	Staggered redemption in four equal			
·	installments of 25% of the face value from			
	the end of 7th year from the date of			
	Allotment			
Payment Mechanism	Structured (Waterfall Mechanism)			
Mode	Private Placement			
Listing	Listed on NSE			
Object of Issue	General obligation bonds for incurring			
	capital expenditure share in various			
	projects under AMRUT Mission			
Security	Charge on Receivables of IMC			

HUDCO Loan: The Corporation has taken six secured Loans from HUDCO out which 3 to have been fully repaid and remaining 3 for the projects of EWS Constitution Project Cost of NURM, C.M. Infrastructure project and for meeting Additional Project Cost of NURM are being timely repaid. The balances outstanding are in reconciliation with the statements provided by the HUDCO.



INDORE MUNICIPAL CORPORATION NOTES TO THE ANNUAL FINANCIAL STATEMENTS FOR THE FINANCIAL YEAR 2020-21

- 5.5 Loan from Asian Development Bank (ADB): The Corporation had taken loan from ADB for Project Uday Water Supply Work. The balance loan amount is subject to confirmation and reconciliation.
- 6. Un-Secured Loan: Unsecured Loans includes loans taken from Ministry of Defence -GOI. The balance loan amount is subject to confirmation and reconciliation.
- 7. Fixed Assets:

 The valuation of fixed assets has been done as per valuation methodology provided in MPMAM.
- 7.1 Land:

- 7.1.1 The Land acquired free of cost or transferred to IMC from State or other Institutions or agencies, these have been valued at Rupee 1.
- 7.1.2 Lands for which ownership records are not available but are under permissible possession of IMC as per other records available have been accounted for and valued at Re. 1.
- 7.1.3 No Provision has been made for Land under encroachment, as the concerned ones have been valued at Rupee 1 only.
- 7.2 Building and Other Immovable Assets
- 7.2.1 The Fixed Assets figures represent additions during the current year, to the valuation of the assets identified, measured and recorded as on 01.04.2020. Cost of Buildings and other infrastructure assets i.e. Roads, Footpaths, Bridges, Culverts, Drains, Waterworks, Public Lighting, Gardens etc., has been taken from the respective ledger accounts and confirmed with work orders awarded in different years and recorded. The properties, that have out lived their useful life, have been valued at Re. 1.
- 7.2.2 Categorization and grouping/ regrouping of fixed assets have been done as provided in the MPMAM.
- 7.2.3 Depreciation has been charged on the basis of average useful life prescribed in MPMAM.
- 7.2.4 Fixed Asses Register (FAR) has been prepared as per MPMAM for nat and the descriptions available as per records have been filled up appropriately. IMC is taking steps, as suggested by handholding consultants, to have the necessary information included in the voucher prepared for capitalization of assets so that FAR is correctly prepared.
- 7.3 Capital work in Progress (CWIP):

Surana & As

INDORE

Saina Consult

CWIP represents capital assets, which are still under process of construction/completion and have not been commissioned.

It also includes contribution by IMC, GoMP and ADB towards Project UDAY. The contribution, received from ADB is divided in the Loan and Grant components on the basis of information made available during the year. The payment to ADB, as interest, has been capitalized and included in CWIP. Similarly interest paid on loan, taken by IMC from State Bank of India for its contribution towards Project UDAY, has also been capitalized under CWIP.

CWIP A Soud s work in progress under Sihasth (Khan Nadi ETP Project) and AM Scheme

NOTES TO THE ANNUAL FINANCIAL STATEMENTS FOR THE FINANCIAL YEAR 2020-21

8. Investment:

8.1 Investment- General Fund: FDRs from Municipal funds and FDRs from Sinking Fund Reserve for Bond Redemption and Debt Service Reserve Account for bond issued with the banks have been accounted for under investment - General Fund.

8.1.1 Investment in Equity Share Capital:

- a) IMC has paid an amount of Rs. 500000/- on 05.12.2002 for acquisition of 50,000 Equity shares@ 10/- each of Indore Development Fund Ltd. (IDFL). It has been accounted for on the basis of payment made to the company. IMC is yet to receive the Share Certificates.
- b) During the financial year 2015-16 Indore Smart City Development Limited has issued equity shares of Rs. 51,78,00,000/- (5,17,80,000) shares of Rs. 10 each) against grant received by the company from the Central Government. It has been accounted for on the basis of details received from the company.
- c) IMC has made an Investment of Rs. 12,99,650/- (In 1,29,965 Equity shares @ 10/- each) in Atal Indore City Transport Services Limited (AICTSL) in earlier years. However the same was not accounted for till the financial year 2015-16. It has been accounted for during the financial year 2015-16 and an equivalent amount has been credited to the Municipal Fund Account. IMC is yet to receive the Share Certificates.
- 8.1.2 Investment in FDR: Investment in Fixed Deposits with the banks, created from Municipal Fund, Sinking Fund and Debt Service Reserve Account for redemption of Muni Bond and other term loans, have been accounted for under this head. The amounts of FDRs have been reconciled with the statements received from respective bank.
- 8.2 Investment- Other Fund: FDR from the GPF and Grant fund have been accounted for under Investment Other Fund.
- 9. Current Assets: Current Assets include the items prescribed in the MPMAM.
- 9.1 Inventories:
- 9.1.1 Valuation of Inventory has been done on last purchase cost.
- 9.1.2 Stores/ Materials are treated as expenditure, at the time of purchase and do not form part of Inventories. Inventories have been taken in the balance sheet on the basis the stock register maintained.

9.1.3 Units under PMAY and RAY-

PMAY Mission was launched in June 2015 which intents to provide housing for all in urban areas by 2022. Projects sanctioned under RAY are also now being executed under PMAY. Work of construction of units under the above Schemes, at various sites, is under progress. Total cost incurred on the activities under these schemes has been capitalized as Inventory under process.

9.2 Sundry Debtors:

Surana & Ass

INDORE

9.2.1 Property Tax, Water Tax and other taxes and charges: '

Records of all the assessees of tax revenues have been migrated from software provided by Elbiz System Pvt. Ltd. to the E-Nagarpalika Software in different phases from January 2020 to May 2020. However, parallel records were also maintained as Elbiz System Pvt. Ltd. till 31.03.2020.

Since II-Nasa palita, software is still under implementation and records of all the passesses and also under reconciliation, receivables as 31.03.2021 have been

INDORE MUNICIPAL CORPORATION NOTES TO THE ANNUAL FINANCIAL STATEMENTS FOR THE FINANCIAL YEAR 2020-21

derived by adding demand to the opening balance as on 01.34.2020 and subtracting collection there from. Both these data have been taken as per E-Nagarpalika Software.

Similarly in a number of cases, personal ledgers of property tax Payers, show credit balances which is due to tax payer's depositing more money, as self assessment, than is due from them or some rebates etc. not taken into account earlier, credited now. These have been accounted for as liability under the head 'Tax Collected in Advance".

- These are also subject to reconciliation and confirmation. IMC is also taking necessary steps to segregate recording of income between current and previous years in case of fresh/ re assessment of tax payers.
- The same condition prevails generally for user charges, license fee and rentals from shops etc.
- Provision of Rs. 905,49,92,434/- had been created in earlier years for doubtful recoveries against tax dues of previous years, As adequate provision has already been made as required as per the provisions and guidelines of MPMAM, hence during the current financial year no more provisioning has been done.

Also no separate provision has been made against the matters pending under litigation in Court of Law, if any.

- An amount of Rs. 17,49,99,972/- has been deducted from Compensation in lieu of 9.2.3 Octroi, by Urban Administration Development Department Bhopal on account of implementation of E-Nagarpalika, has been accounted for as Receivable.
- Prepaid Expenses: Prepaid expenses includes amount paid for the insurance 9.3 expenses related to 2021-22 in advance during the year 2020-21.
- Bank: The balance is arrived at after reconciliation with the respective bank 9.4 statements. Book provided. Some of the Bank Balances are subject to confirmation and adjustments arising due to reconciliation. Also, due to various reasons, as explained, from time to time, some entries in reconciliations could not be matched and may be outstanding on both sides in different groups.
- Cash: The cash in hand as of 31-03-21 has been worked out on the basis of 9.5 balance of Cash Book as per trial balance, subject to verification.
- Advances to Staff, Contractors and Others: 9.6
- 9.6.1 Loans to Others: The amount pertains to the Loan / Advance given to IDFL, Atal Indore City Transport System Ltd. (AICTSL) and Indore Smart City Development Limited during the financial year. It also includes the repayment of loan taken by IDFL and its interest.
- 9.6.2 Similarly advances paid to contractors against work have been taken as current asset. These advances are subject to reconciliation and confirmation.
- 9.6.3 The amount of advance paid to staff has been taken on the basis of advance register and list provided by concerned person. These advances are subject to reconciliation and confirmation.

Security Doposit 9.7 Surana & A. Deposit with Telecom Dept / Cell phone service provider Sec Telephone Deposits as on 31.3.2021 has been taken on the basis Shown of INDORE

INDORE MUNICIPAL CORPORATION NOTES TO THE ANNUAL FINANCIAL STATEMENTS **FOR THE FINANCIAL YEAR 2020-21**

deposit shown in the telephone bills paid for the month of March' 2021.

9.7.2 Security Deposit with Electricity Board

The amount of Security Deposit with Electricity Board as on 31.3.2021 has been accounted on the basis of details provided and confirmed, that it tallies with the amount of Security being mentioned on the respective bills in respect of public lighting, buildings, tube wells and the gardens etc.,

- 9.8 Other Assets: An amount of Rs. 1,39,44,591/- was deducted by Bank as TDS from interest received on IMC FDRs. IMC official following up the matter with the Income Tax Department for recovery of above deduction carried out by the bank.
- 10. **Current Liabilities:**
- 10.1 Security Deposit from Contractors: Security Deposit from contractors is the deduction made from the bill approved by the Audit Cell against the running work order files. No interest has been credited on the Security Deposit. During the financial year the gross amount collected and refunded to contractors and suppliers, as per the records maintained, has been added and deducted respectively from the opening balance. The amount is subject to reconciliation and confirmation.
- 10.2 Works Deposits: Works Deposit includes amount received by IMC as a Nodal Agency for various works. Amount expended has been debited against the respective deposit. Similarly interest received on such deposit, where ever the amount has been kept in separate bank account, has also been credited to respective Works Deposit Account.
- 10.3 Other Liabilities (Sundry Creditors):
- 10.3.1 Outstanding Bills of Contractors: Amount of outstanding balance of contractors and suppliers as on 31.03.2021 has been taken from concerned accounts. All these balances are subject to confirmation and reconciliation.
- 10.3.2 Stale Cheques: It includes cheques pending for clearance for more than 3 months as on 31.03.2021.
- 10.3.3. Withheld: The amount pertains to retention made from the bills of contractors and suppliers. All these balances are subject to confirmation and reconciliation.
- 10.4 Salary and Retirement and Family Pension Payable: The amount of dues payable as on 31-03-2021 have been taken as per records generated from the various software. It is subject to confirmation and reconciliation.

The unpaid retirement benefits and Pension Fund of employee's retired up to 31st March 2021 have been taken in the current liabilities. Actuarial valuation has not been done to ascertain the Retirement Benefit Liability in lines with the MPMAM guidelines.

10.5 Other Employees Liabilities:

- It includes dues towards Arrears of 6th Pay Commission, which is taken on the basis of Employee wise arrear details provided by concerned cepartment.
- Liability for Employee Provident Fund (EPF) and Employees State Insurance Corporation (ESIC) has been accounted for on the basis of amount due for payment for 2020-21 and earlier years and paid after 31.03.21.

Government Payable: It includes Labour Welfare Cess, Entry Tax, OST, Presone Tax Deducted at Source from Contractors bills and Income Tax Deducted at Source from Salary, Professional Tax, Royalty and RT() Tax etc. INDORE

INDORE MUNICIPAL CORPORATION NOTES TO THE ANNUAL FINANCIAL STATEMENTS

FOR THE FINANCIAL YEAR 2020-21

- 10.7 Advance Collection of Revenue: In a number of cases, personal ledgers of property tax payers, show credit balances which is due to tax payer is depositing more money, as self assessment, as against the actual amount due to them or some rebates etc. not taken into account earlier, credited now. These have been accounted for as liability under this head. Also advance received against booking of flats under PMAY scheme and RAY scheme have been accounted for as liability under this head.
- 10.8 Other Liabilities: It includes deduction of LIC Premium, premium of Group Insurance Scheme (GIS), Installment of Loans of Employees deducted from Salary and payable to Financial Institutions and Credit Societies etc.
- 10.9 Miscellaneous Receipts: It includes the receipts for which the source of receipt could not be identified. It will be credited to the respective account head, once confirmed.
- 10.10 Provisions: Provision for outstanding liability of revenue expenditure have been provided on the basis of expenses incurred in the FY 2020-21 or previous years and paid after 31.03.21.
- 11. Contingencies -

- 11.1 Liabilities: The liability of different legal and taxation matters (pending before tax authorities, in District Court, High Court and Supreme Court on account of unsettled claims), dues payable to suspended employees and Guarantees issued by the Government on behalf of Corporation, has not been accounted for, as the same is not ascertainable.
- 12. Miscellaneous Income: it includes penalty amount charged to contractors on non performance as per contract terms.
- 13. General: In cases where supporting document & Information were not readily available, due diligence was carried out.

The Annual Financial Statements (AFSs) have been finalized after incorporating various points identified by the MPUSP Finance Consultant and the IMC's Handholding consultants on the basis of draft AFSs submitted earlier.

Also, the final AFSs are based on trial balance drawn from the Accounting module after adjustment of above referred remarks.

Previous year figures have been regrouped, where ever necessary, to confirm to MPMAM groupings.



